
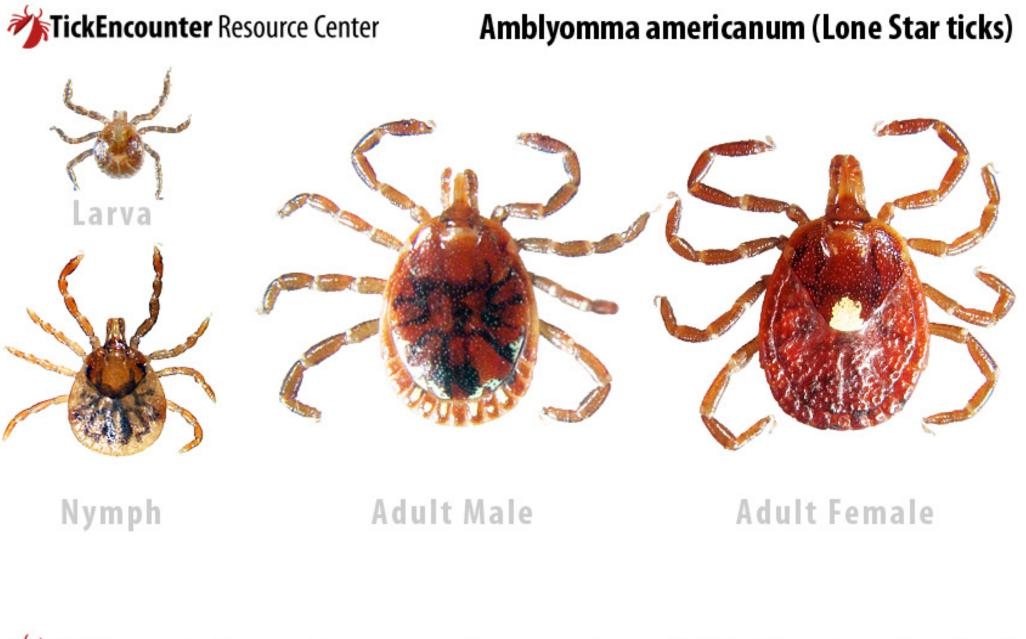
## Ticks of Alabama

Created by: Emily Merritt, School of Forestry and Wildlife Sciences, Auburn University






## TickEncounter Resource Center



Dermacentor variabilis (American Dog ticks)



Alpha-gal (red meat) allergy Ehrlichiosis Southern tick-associated rash illness Tick paralysis Tularemia	Window   Nymph     Adult Male     Adult Female     Mathematical Structure Resource Center     Rhipicephalus sanguineus (Brown Dog Tick)
Anaplasmosis Babesiosis Ehrlichiosis Lyme disease	Larva
Ehrlichiosis Rocky Mountain spotted fever Tick paralysis Tularemia	Nymph Adult Male Adult Female Month StrickEncounter Resource Center Amblyomma maculatum (Gulf Coast Tick)
Canine Babesiosis & Ehrlichiosis Rocky Mountain spotted fever	Larva
Spotted fever Rickettsiosis Tick paralysis	Nymph Adult Male Adult Female
Adult Eggs Tick Life Cycle Stages	PALPUS SEGMENT 4 SEGMENT 3 SEGMENT 2 SEGMENT 1 SCAPILAL LEG II CORNUA CERVICAL GROOVE EYE LATERAL GROOVE EYE LATERAL GROOVE ORNATE MARKINGS SPIRACULAR PLATE FEMUR LEG IV TIBIA TARSUS PULVILLUS CLAW METATARSUS
	EhrlichiosisSouthern tick-associated rash illnessTick paralysisTularemiaAnaplasmosisBabesiosisEhrlichiosisLyme diseaseScky Mountain spotted feverTick paralysisTularemiaCanine Babesiosis & EhrlichiosisRocky Mountain spotted feverSpotted fever RickettsiosisRocky Mountain spotted feverSpotted fever RickettsiosisTick paralysisTick paralysis