

CONTENTS

Authors	
Introduction	2
Spring Lettuce Shows Promise for Alabama	
Bell Pepper Performance Depends on	
Bacterial Leaf Spot Susceptibility	5
Small Melons for Alabama:	
Cantaloupes and Honey Dews	8
Colored Pepper Varieties Respond	
Differently to Bacterial Leaf Spot Infection	11
'General Lee' Among Top Marketable Yielders	
in Slicer Cucumber Trial for Third Year	15
'Picasso' Performs Well During	
Summer Squash Variety Trial	18
Several Sweet Corn Varieties Show	
Good Yield and Quality	21
Yellow-Fleshed 'Mountain Gold' Shows Good	
Yield Potential and Fruit Characteristics	25
Watermelon Seed Supply Almost Back to Normal	29
Sponsors and Suppliers	32

October 1996

Authors

Eric Simonne

Assistant Professor Department of Horticulture (334) 844-4862

Brian Gamble

Assistant Superintendent Wiregrass Substation (334) 693-2363

John Owen

Superintendent Piedmont Substation (334) 896-4422

Marvin Ruf

Interim Superintendent Sand Mountain Substation (205) 528-7133

Amy Simonne

Post-Doctoral Fellow Department of Nutrition and Food Science (334) 844-4261

Larry Wells

Interim Superintendent Wiregrass Substation (334) 693-2363

Jim Bannon

Director E.V. Smith Research Center (334) 844-5598

Arnold Caylor

Interim Superintendent North Alabama Horticulture Substation (205) 734-5820

Joe Kemble

Assistant Professor Department of Horticulture (334) 844-4862

Jimmy Witt

Former Superintendent
Horticulture Unit
E.V. Smith Research Center

Randy Akridge

Superintendent Brewton Experiment Field (334) 867-3139

Bobby Boozer

Area Horticulturist Chilton Area Horticulture Substation (205) 646-3610

David Dubois

Visiting Scholar Ecole Nationale Superieure Agronomique de Toulouse, France

Jim Pitts

Superintendent Chilton Area Horticulture Substation (205) 646-3610

Joe Little

Superintendent Lower Coastal Plain Substation (334) 682-4662

Emmett Carden

Superintendent Gulf Coast Substation (334) 928-2740

Ronnie McDaniel

Associate Superintendent Gulf Coast Substation (334) 928-2740

Malcomb Pegues

Assistant Superintendent Gulf Coast Substation (334) 928-2740

Randall Rawls

Superintendent Upper Coastal Plain Substation (205) 487-2150

Gene Hunter

Senior Research Associate Department of Horticulture (334) 844-4862



Introduction:

Some Tips to Get the Most Out of Vegetable Variety Trial Results

ERIC SIMONNE

In spring 1996, replicated variety trials were conducted for tomatoes, watermelons, cantaloupes, cucumbers, lettuce, honey dew melons, green and colored bell peppers, sugar-enhanced (se) and supersweet (sh2) sweet corn, and yellow summer and zucchini squash. The following pages present in-depth information on the yield and performance of these crops. However, glancing rapidly at the yield results may not provide all the information necessary for choosing a the best varieties. Here are a few tips for getting the most out of these vegetable variety trial results.

Trial Ratings: Each test was rated on a 1-5 scale, based on weather conditions, fertilizer, irrigation, pest pressure, and overall conditions (see table). Results from trials with ratings of 2 and under are not reported.

Cultural Practices: Trials were fertilized according to the recommendations of the AU Soil Testing Laboratory. The actual fertilizers and chemicals used are described only to provide detailed information about the cultural practices employed. Mention of fertilizers or chemical names represent neither a recommendation nor an endorsement of these products. A list of chemicals recommended for pest and weed control in vegetable production in Alabama may be found in IPM Commercial Vegetables: Insect, Disease, Nematode and Weed Control Recommendations (Publication 95IPM-2 from the Alabama Cooperative Extension Service). Production systems included bare-ground planting and plasticulture, combined with overhead or drip irrigation. In some cases, double or triple cropping was used.

Statistical Analyses: The coefficient of determination (R²), coefficient of variation (CV) and least significant difference (lsd) are reported for each test. These numbers help separate differences due to small plots (sampling error) from true differences among entries. These

three statistical parameters help minimize the potential errors due to the use of small plots.


R² ranges between 0 and 1. Values close to 1 suggest that the test was conducted under good conditions and most of the variability observed was mainly due to the effect of variety and replication. Random, uncontrolled errors were less important. CV is an expression of yield variability relative to

yield mean. Low CVs are desirable (under 20%), but are not always achieved.

Lsd is the minimum yield difference that must be seen between two varieties in order for one to infer that the higher-yielding variety actually performed better than the lower. When the difference in yield between two varieties is less than the 1sd value, one cannot conclude that one variety performed better than the other, despite a numerical difference in yield. For example, in the 1996 lettuce trial at the Piedmont Substation, Sierra yielded 10,013 pounds per acre, while Optima and Salinas 88 Supreme yielded 6,304 and 5,791 pounds per acre, respectively. Since there was less than a 3,457 (the 1sd value for yield) difference between Optima and Salinas 88 Supreme, there is no statistical difference between the yields of these two varieties. However, the difference between Sierra and Optima was 3,709, indicating that there is a real difference between the yields of these two varieties. From a practical point of view, growers should compare varieties in terms of lsd.

Using Variety Trial Information for Selection of a Variety: The performance of a genotype is affected by factors such as soil type, growing environment, and weather conditions. Therefore, the information in this report should be used as a primary source of information to pre-select the varieties that have shown the potential for high yields and quality under the conditions described in this report. Also, vegetable varieties come and go, and good-performing varieties may not be available consistently. Therefore, it is better to make variety evaluation a part of vegetable production. On-farm evaluation will test the performance of a variety under more specific conditions. The final choice of a variety may have to be adjusted after this second evaluation.

DESCRIPTION OF RATINGS USED TO EVALUATE SPRING 1996 VARIETY TRIALS								
Rating	Weather	Fertilizer	Irrigation	Pests	Overall			
4 3 2	Very Good Favorable Acceptable Adverse Destructive	Very Good Good Acceptable Low Very Low	Very Good Good Acceptable Low Insufficient	None Light Tolerable Adverse Destructive	Excellent Good Acceptable Questionable Useless			



Spring Lettuce Shows Promise for Alabama

ERIC SIMONNE, BRIAN GAMBLE, JOHN OWEN, MARVIN RUF, AMY SIMONNE, AND LARRY WELLS

Lettuce variety trials were conducted at the Wiregrass Substation (WS) in Headland, Piedmont Substation (PS) in Camp Hill, and Sand Mountain Substation (SMS) in Crossville (Tables 1 and 2). Lettuce was grown on black-plastic mulch and drip irrigation. Sixweek-old lettuce were transplanted in staggered, double rows 12 inches apart at an in-row spacing of 12 inches. Plots were 20 feet long and contained 40 plants. This created a stand of approximately 21,800 plants per acre. Transplanting date was May 8 at WS, May 13 at PS, and May 16 at SMS.

At WS, preplant fertilization consisted (per acre) of 500 pounds of 13-13-13 and two tons of broiler litter applied on April 10. Weekly injections at a rate of six pounds of N per acre were made on May 15, May 22, May 31, June 12, and June 19 with potassium nitrate (KNO₃); and on June 5 with calcium nitrate [Ca(NO₃)₂]. Plants were sprayed with Bravo fungicide (at a rate of three pints per acre) on May 31 and June 6, June 10, June 17, and June 24; and Asana insecticide (at a rate of nine ounces per acre) on June 10. This test was not replicated.

At PS, a 13-13-13 fertilizer was preplant applied at a rate of 950 pounds per acre. Plots were fertilized weekly through the drip lines at a rate of five pounds of N, alternatively with 20-10-20 and Ca(NO₃)₂. No sprays were used.

Table 1. Ratings of 1996 Lettuce Variety Trials							
Location	WS	PS	SMS				
Weather	4	4	4				
Fertility	5	5	5				
Irrigation	5	5	5				
Pests 5 5 5							
Overall	5	5	5				

At SMS, fertilization consisted of preplant applications (per acre) of 250 pounds of a 8-24-24 fertilizer and 175 pounds of ammonium nitrate (NH₄NO₃). A 20-20-20 fertilizer was injected on June 21 and 26 at a rate of six pounds of N per acre. Lettuce were sprayed with Sevin XLR insecticide at a rate of one quart per acre on June 21.

Lettuce were harvested at marketable size and graded according to the *U.S. Standards for Grades of Romaine* (U.S. Dept. of Agriculture Publication 60-6130). Harvest dates were June 10,June 12, and June 14 at WS; June 20 and June 26 at PS; and June 26, June 30, and July 1 at SMS. Yields were expressed in 50-pound boxes of 24 units (Table 3), calculated by dividing the number of marketable heads by 24. Heads were culled because of bolting or insufficient head size. Most lettuce tasted good, and were not bitter.

Variety	Seed source	Days to harvest1	Head type	Leaf color	Disease claims ²	Years evaluated
Big Curly	Vilmorin	NA	Maraichere	Green	NA	96
Brunia		62	Oak Leaf	Green/Red	NA	95,96
Cabernet Red	Asgrow	NA	Looseleaf	Red	NA	96
Epic		45	Crisphead	Green	NA	95,96
Greengo	Asgrow	NA	Looseleaf	Green	NA	96
Legacy	Takii	NA	Crisphead	Green	NA	95,96
Nancy		66	Butterhead	Green	NA	96
Nevada		58	Batavia	Green	DM,LMV,TB	95,96
Optima	Vilmorin	55	Butterhead	Green	DM,LMV	95,96
Ostinata		60	Boston	Green	ТВ	96
Parris Island	Stokes	65	Romaine	Green	TB	95,96
Redprize	Ferry-Morse	46	Looseleaf	Green/Red	TB	96
Red Salad Bowl		50	Oakleaf	Red	NA	95,96
Salanca GM	Vilmorin	NA	Maraichere	Green	NA	96
Salinas 88 Supreme		75	Crisphead	Green	LMV	95,96
Sierra		NA	Batavia	Green/Red	DM,TB,LMV	95,96
Slobolt M.I.		48	Looseleaf 'Frisee'	Green	N	96

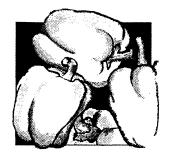
¹From seed catalogues; NA = not available.

²Disease claims: LMV = Lettuce Mosaic Virus; TB = Tip Burn; DM = Downy Mildew; NA = not available; N = none.

Variety Marketable weight Marketable heads Marketable 50-lb. boxes Percent stand Ib./a. no./a. no./a. per. Wiregrass Substation: Salinas 88 Supreme 12,121 15,668 690 100 Greengo 12,034 18,312 763 100 Epic 11,249 16,132 672 100 Legacy 10,290 14,824 618 100 Slobolt 7,848 14,888 600 100 Nancy 7,150 17,004 709 100 Paris Island 7,150 13,952 581 100 Optima 6,6976 13,080 545 100 Cabernet Red 5,930 16,132 672 100 Red Salad Bowl 4,883 13,952 581 100 Red Salad Bowl 4,883 13,952 581 100 Red Salad Bowl 4,883 13,952 581 100 Sierra<	Table 3. Yiel	d and Number of 50-	POUND CARTONS (24 HEA	ds) of Selected Lettuc	CE VARIETIES ¹
Salinas 88 Supreme	Variety				
Salinas 88 Supreme 12,121		lb./a.	no./a.	no./a.	pct.
Greengo 12,034 18,312 763 100 Epic 11,249 16,132 672 100 Legacy 10,290 14,824 618 100 Slobolt 7,848 14,388 600 100 Nancy 7,150 17,004 709 100 Parris Island 7,150 13,080 545 100 Optima 6,976 13,080 545 100 Cabernet Red 9,930 16,132 672 100 Red Salad Bowl 4,883 13,952 581 100 Red Frize 3,401 11,772 491 100 Red Prize			Wiregrass Substation ²		
Greengo 12,034 18,312 763 100 Epic 11,249 16,132 672 100 Legacy 10,290 14,824 618 100 Slobolt 7,848 14,388 600 100 Nancy 7,150 17,004 709 100 Parris Island 7,150 13,080 545 100 Optima 6,976 13,080 545 100 Cabernet Red 9,930 16,132 672 100 Red Salad Bowl 4,883 13,952 581 100 Red Frize 3,401 11,772 491 100 Red Prize	Salinas 88 Supreme	12,121	16,568	690	100
Epic 11,249 16,132 672 100 Legary 10,290 14,824 618 100 Slobolt 7,848 14,388 600 100 Nancy 7,150 17,004 709 100 Parris Island 7,150 13,952 581 100 Optima 6,976 13,080 545 100 Cabernet Red 5,930 16,132 672 100 Red Salad Bowl 4,883 13,952 581 100 Red Prize 3,401 11,772 491 100 R**			18,312	763	100
Légacy 10.290 14.824 618 100 Slobolt 7.848 14.388 600 100 Nancy 7.150 17.004 709 100 Parris Island 7,150 13.952 581 100 Optima 6.976 13.080 545 100 Cabernet Red 5.930 16,132 672 100 Red Salad Bowl 4.883 13.952 581 100 Red Salad Bowl 4.883 13.952 581 100 Red Salad Sowl 4.883 13.952 581 100 Red Salad Sowl 4.883 13.952 581 100 Red Salad Sowl 4.883 13.952 581 100 Red Trize 0.013 15.106 629 87 Salanca 9.093 15.106 629 87 Big Curly 8.040 15.106 629 87 Nevada 7.371 15.106 629 87 <tr< td=""><td></td><td></td><td>16,132</td><td>672</td><td>100</td></tr<>			16,132	672	100
Slobolt 7,848	•		·	618	100
Nancy				600	100
Parris Island		· · · · · · · · · · · · · · · · · · ·	·		
Optima .6,976 13,080 \$45 100 Caberner Red 5,930 16,132 672 100 Red Salad Bowl 4,883 13,952 581 100 Redprize 3,401 11,772 491 100 Redprize 3,401 11,772 491 100 Redprize 3,401 11,772 491 100 Piedmont Substation Piedmont Substation Signa 10,013 15,106 629 87 Salanca 9,093 15,106 629 87 Salanca 9,093 15,106 629 87 Nevada 7,371 15,106 629 87 Nevada 7,371 15,106 629 87 Red Prize 6,895 12,588 525 72 Optima 6,304 13,218 551 76 Nancy 6,275 15,106 629 87 Salinas Sa Supreme			·	581	
Cabernet Red 5,930 16,132 672 100 Red Salad Bowl 4,883 13,952 581 100 Redprize 3,401 11,772 491 100 R2 Piedmont Substation Siera 10,013 15,106 629 87 Salanca 9,093 15,106 629 87 Big Curly 8,040 15,106 629 87 Nevada 7,371 15,106 629 87 Red Prize 6,895 12,588 525 72 Optima 6,304 13,218 551 76 Nancy 6,275 15,106 629 87 Salinas 88 Supreme 5,791 15,106 629 87 Greengo 5,713 12,976 541 74 Legacy 5,011 15,106 629 87 Brunia 4,132 9,441 393			· · · · · · · · · · · · · · · · · · ·		
Red Salad Bowl 4,883 13,952 581 100 Redprize 3,401 11,772 491 100 R² CV Isd Piedmont Substation Siera 10,013 15,106 629 87 Salanca 9,093 15,106 629 87 Big Curly 8,040 15,106 629 87 Nevada 7,371 15,106 629 87 Red Prize 6,895 12,588 525 72 Optima 6,304 13,218 551 76 Nancy 6,275 15,106 629 87 Salinas 88 Supreme 5,791 15,106 629 87 Greengo 5,713 12,976 541 74 Legacy 5,011 15,106 629 87 Slobolt 4,696 15,106 629 87 Slow 3,04 11,330 472 65 R²	•	·	•		
Redprize 3,401 11,772 491 100 R2			•		
Piedmont Substation Sierra	-				
Piedmont Substation Sierra					100
Scierra					
Piedmont Substation					
Sierra 10,013 15,106 629 87 Salanca 9,093 15,106 629 87 Big Curly 8,040 15,106 629 87 Nevada 7,371 15,106 629 87 Red Prize 6,895 12,588 525 72 Optima 6,304 13,218 551 76 Nancy 6,275 15,106 629 87 Salinas 88 Supreme 5,791 15,106 629 87 Greengo 5,713 12,976 541 74 Legacy 5,011 15,106 629 87 Slobolt 4,696 15,106 629 87 Brunia 4,132 9,441 393 54 Ostinata 3,704 11,330 472 65 R² 0,44 CV 37 84 90 Salinas 88 Supreme 11,504 14,525 605 83 Brunia	13 u		Piedmont Substation		
Salanca 9,093 15,106 629 87 Big Curly 8,040 15,106 629 87 Nevada 7,371 15,106 629 87 Red Prize 6,895 12,588 525 72 Optima 6,304 13,218 551 76 Nancy 6,275 15,106 629 87 Salinas 88 Supreme 5,791 15,106 629 87 Greengo 5,713 12,976 541 74 Legacy 5,011 15,106 629 87 Brunia 4,696 15,106 629 87 Brunia 4,132 9,441 393 54 Ostinata 3,704 11,330 472 65 R² 0,44 CV 37 8 8 90 Salinas 88 Supreme 11,504 14,525 605 83 8 90 9 86 8 90 9 9	G:	10.012		620	97
Big Curly 8,040 15,106 629 87 Nevada 7,371 15,106 629 87 Red Prize 6,895 12,588 525 72 Optima 6,304 13,218 551 76 Nancy 6,275 15,106 629 87 Salinas 88 Supreme 5,791 15,106 629 87 Greengo 5,713 12,976 541 74 Legacy 5,011 15,106 629 87 Slobol 4,696 15,106 629 87 Slobol 4,696 15,106 629 87 Surinata 3,704 11,330 472 65 R² 0,44 11,330 472 65 R² 0,44 14,525 605 83 Brunia 9,035 11,330 472 65 Salinas 88 Supreme 11,504 14,525 605 83 Brunia 9,035			•		
Nevada 7,371 15,106 629 87 Red Prize 6,895 12,588 525 72 Optima 6,304 13,218 551 76 Nancy 6,275 15,106 629 87 Salinas 88 Supreme 5,791 15,106 629 87 Greengo 5,713 12,976 541 74 Legacy 5,011 15,106 629 87 Slobolt 4,696 15,106 629 87 Brunia 4,132 9,441 393 54 Ostinata 3,704 11,330 472 65 R² 0.44 11,330 472 65 R² 0.44 14,525 605 83 Brunia 9,035 11,330 472 65 Salinas 88 Supreme 11,504 14,525 605 83 Brunia 9,035 11,330 472 65 Sedeprize 7,553					
Red Prize 6,895 12,588 525 72 Optima 6,304 13,218 551 76 Nancy 6,275 15,106 629 87 Salinas 88 Supreme 5,791 15,106 629 87 Greengo 5,713 12,976 541 74 Legacy 5,011 15,106 629 87 Slobolt 4,696 15,106 629 87 Brunia 4,132 9,441 393 54 Ostinata 3,704 11,330 472 65 R² 0,44 0 472 65 R² 0,44 0 472 65 R² 0,44 0 472 65 Reg 0,44 0 0 65					
Optima 6,304 13,218 551 76 Nancy 6,275 15,106 629 87 Salinas 88 Supreme 5,791 15,106 629 87 Greengo 5,713 12,976 541 74 Legacy 5,011 15,106 629 87 Slobolt 4,696 15,106 629 87 Brunia 4,132 9,441 393 54 Ostinata 3,704 11,330 472 65 R² 0,44 0 0 0 0 V 37 1sd 0 <td></td> <td></td> <td></td> <td></td> <td></td>					
Nancy 6,275 15,106 629 87 Salinas 88 Supreme 5,791 15,106 629 87 Greengo 5,713 12,976 541 74 Legacy 5,011 15,106 629 87 Slobolt 4,696 15,106 629 87 Brunia 4,132 9,441 393 54 Ostinata 3,704 11,330 472 65 R² 0,44 CV 37 84 72 65 CV 37 1sd 3,457 84 90 83 88 98 90 83 83 83 89 83 83 83 83 83 83 83 84 90 86 83 83 83 84 90 86 83 83 83 83 84 90 86 83 83 83 84 90 86 83 83 83 84			,		
Salinas 88 Supreme 5,791 15,106 629 87 Greengo 5,713 12,976 541 74 Legacy 5,011 15,106 629 87 Slobolt 4,696 15,106 629 87 Brunia 4,132 9,441 393 54 Ostinata 3,704 11,330 472 65 R² 0.44					
Greengo 5,713 12,976 541 74 Legacy 5,011 15,106 629 87 Slobolt 4,696 15,106 629 87 Brunia 4,132 9,441 393 54 Ostinata 3,704 11,330 472 65 R² 0.44 0.47 0.65 0.65 0.62 0.6			·		
Legacy 5,011 15,106 629 87 Slobolt 4,696 15,106 629 87 Brunia 4,132 9,441 393 54 Ostinata 3,704 11,330 472 65 R² 0.44	-				
Slobolt			•	- · · ·	• •
Brunia 4,132 9,441 393 54 Ostinata 3,704 11,330 472 65 R² 0.44					
Ostinata 3,704 11,330 472 65 R² 0,44 CV 37 Isd 3,457 Sand Mountain Substation Big Curly 14,932 15,687 654 90 Salinas 88 Supreme 11,504 14,525 605 83 Brunia 9,035 11,330 472 65 Redprize 7,553 6,972 291 40 Salanca GM 7,495 11,039 460 63 Legacy 4,096 5,229 218 30 FMX 2155 3,951 5,810 242 33 Epic 3,699 5,616 234 32 Optima 1,859 4,939 206 28 Greengo 1,598 6,391 266 37 R² 0.62 CV 86			•		
R² 0.44 CV 37 Sand Mountain Substation Big Curly 14,932 15,687 654 90 Salinas 88 Supreme 11,504 14,525 605 83 Brunia 9,035 11,330 472 65 Redprize 7,553 6,972 291 40 Salanca GM 7,495 11,039 460 63 Legacy 4,096 5,229 218 30 FMX 2155 3,951 5,810 242 33 Epic 3,699 5,616 234 32 Optima 1,859 4,939 206 28 Greengo 1,598 6,391 266 37 R² 0.62 CV 86				and the second s	•
CV 1sd 3,457 Sand Mountain Substation Big Curly 14,932 15,687 654 90 Salinas 88 Supreme 11,504 14,525 605 83 Brunia 9,035 11,330 472 65 Redprize 7,553 6,972 291 40 Salanca GM 7,495 11,039 460 63 Legacy 4,096 5,229 218 30 FMX 2155 3,951 5,810 242 33 Epic 3,699 5,616 234 32 Optima 1,859 4,939 206 28 Greengo 1,598 6,391 266 37 R² 0,62 CV 86			11,330	472	65
Sand Mountain Substation Big Curly 14,932 15,687 654 90 Salinas 88 Supreme 11,504 14,525 605 83 Brunia 9,035 11,330 472 65 Redprize 7,553 6,972 291 40 Salanca GM 7,495 11,039 460 63 Legacy 4,096 5,229 218 30 FMX 2155 3,951 5,810 242 33 Epic 3,699 5,616 234 32 Optima 1,859 4,939 206 28 Greengo 1,598 6,391 266 37 R² 0.62 CV 86					
Sand Mountain Substation Big Curly 14,932 15,687 654 90 Salinas 88 Supreme 11,504 14,525 605 83 Brunia 9,035 11,330 472 65 Redprize 7,553 6,972 291 40 Salanca GM 7,495 11,039 460 63 Legacy 4,096 5,229 218 30 FMX 2155 3,951 5,810 242 33 Epic 3,699 5,616 234 32 Optima 1,859 4,939 206 28 Greengo 1,598 6,391 266 37 R² 0.62 CV 86				•	
Big Curly 14,932 15,687 654 90 Salinas 88 Supreme 11,504 14,525 605 83 Brunia 9,035 11,330 472 65 Redprize 7,553 6,972 291 40 Salanca GM 7,495 11,039 460 63 Legacy 4,096 5,229 218 30 FMX 2155 3,951 5,810 242 33 Epic 3,699 5,616 234 32 Optima 1,859 4,939 206 28 Greengo 1,598 6,391 266 37 R² 0.62 CV 86	lsd	3,457			
Salinas 88 Supreme 11,504 14,525 605 83 Brunia 9,035 11,330 472 65 Redprize 7,553 6,972 291 40 Salanca GM 7,495 11,039 460 63 Legacy 4,096 5,229 218 30 FMX 2155 3,951 5,810 242 33 Epic 3,699 5,616 234 32 Optima 1,859 4,939 206 28 Greengo 1,598 6,391 266 37 R² 0,62 CV 86			Sand Mountain Substation	n	
Salinas 88 Supreme 11,504 14,525 605 83 Brunia 9,035 11,330 472 65 Redprize 7,553 6,972 291 40 Salanca GM 7,495 11,039 460 63 Legacy 4,096 5,229 218 30 FMX 2155 3,951 5,810 242 33 Epic 3,699 5,616 234 32 Optima 1,859 4,939 206 28 Greengo 1,598 6,391 266 37 R² 0.62 2V 86	Big Curly	14,932	15,687	654	90
Redprize 7,553 6,972 291 40 Salanca GM 7,495 11,039 460 63 Legacy 4,096 5,229 218 30 FMX 2155 3,951 5,810 242 33 Epic 3,699 5,616 234 32 Optima 1,859 4,939 206 28 Greengo 1,598 6,391 266 37 R ² 0.62 CV 86			14,525	605	83
Redprize 7,553 6,972 291 40 Salanca GM 7,495 11,039 460 63 Legacy 4,096 5,229 218 30 FMX 2155 3,951 5,810 242 33 Epic 3,699 5,616 234 32 Optima 1,859 4,939 206 28 Greengo 1,598 6,391 266 37 R² 0.62 CV 86			11,330	472	65
Salanca GM 7,495 11,039 460 63 Legacy 4,096 5,229 218 30 FMX 2155 3,951 5,810 242 33 Epic 3,699 5,616 234 32 Optima 1,859 4,939 206 28 Greengo 1,598 6,391 266 37 R ² 0.62 2 CV 86			6,972	291	40
Legacy 4,096 5,229 218 30 FMX 2155 3,951 5,810 242 33 Epic 3,699 5,616 234 32 Optima 1,859 4,939 206 28 Greengo 1,598 6,391 266 37 R² 0.62 2 CV 86				460	63
FMX 2155 3,951 5,810 242 33 Epic 3,699 5,616 234 32 Optima 1,859 4,939 206 28 Greengo 1,598 6,391 266 37 R² 0.62 CV 86			•	218	30
Epic 3,699 5,616 234 32 Optima 1,859 4,939 206 28 Greengo 1,598 6,391 266 37 R² 0.62 200				242	33
Optima 1,859 4,939 206 28 Greengo 1,598 6,391 266 37 R² 0.62 CV 86			•	234	32
Greengo 1,598 6,391 266 37 R ² 0.62 CV 86				206	28
R ²				266	37
CV86			- ,		
	1				

¹Differences in variety performance among locations are due to factors such as weather, soil type, or cultural practices. Results collected at one site should not be compared to results collected at another site.

²Observational trial.



Bell Pepper Performance Depends on Bacterial Leaf Spot Susceptibility

ERIC SIMONNE, JIM BANNON, ARNOLD CAYLOR, JOE KEMBLE, AND JIMMY WITT

Bell pepper variety trials were conducted at the E.V. Smith Research Center (EVSRC) Horticulture Unit in Shorter and the North Alabama Horticulture Substation (NAHS) in Cullman (Tables 1-3).

Five-week-old peppers were transplanted on May 16 at EVSRC and NAHS on four-foot-wide, drip-irrigated, and plastic-mulched beds. Plastic-mulch color was black at EVSRC and white at NAHS. At EVSRC, peppers were planted in double staggered rows one foot apart, at a within-row spacing of one foot, which created a stand of approximately 15,000 plants per acre. At NAHS, peppers were planted in single rows at a within-row spacing of one foot, creating a stand of approximately 7,500 plants per acre.

At EVSRC, a 10-10-20 fertilizer was applied preplant on April 9 to supply (per acre) 50 pounds of nitrogen (N) and phosphorus (P_2O_5), and 100 pounds of potassium (K_2O). Beds were fumigated with methyl bro-

Table 1. Ratings of 1996 Bell Pepper Variety Trials					
Location ¹	EVSRC	NAHS			
Weather	5	5			
Fertility	5	4			
Irrigation		5			
Pests		3			
Overall	4	4			

mide at a rate of 400 pounds per acre on April 10. Starting immediately after transplanting and for 13 weeks, 10 pounds of N per acre were injected weekly through the trickle-irrigation system, alternatively from a 20-20-20 granular fertilizer and a calcium nitrate [Ca(NO₃)₂] solution.

Variety	Type ¹	Seed source	Color ²	Days to harvest ³	Disease tolerance/resistance ⁴	Years evaluated
Acapulco	FI	Vilmorin	G-R	70	NA	96
Admiral	F1	Sandoz Rogers	G-Y	76	TbMV,BLS(1,2),PVY	95,96
Belle Star	F1	Ferry-Morse	G-R	67	TbMV	94,96
Boyton Bell	F1	Harris Seeds	G-R	75	BLS(1,2,3)	96
Capistrano		Petoseed	G-R	74	TbMV	96
Chocolate Beauty	yF1	Petoseed	G-Br-R	85	TbMV	94,96
Enterprise ⁵	F1	Asgrow	G-R	77	TbMV,BLS(1,2,3)	95,96
igaro	F1	Vilmorin	G-R	71	TbMV,PVY	95,96
Goldcoast6		Asgrow	G-Y	74	TbMV,BLS(1,2,3)	95,96
King Arthur	F1	Petoseed	G-R	72	TbMV,PVY,BLS(2),TbEV	94,95,96
Orange Grande	F1	Stokes	G-O	76	TbMV	95,96
Purple Beauty	OP	Petoseed	Bk	74	TbMV	96
Redwing	F1	Stokes	G-R	72	TbMV,PVY,PEV	95,96
Red Dawn	F1	Stokes	G-R	69	N	95,96
Robin	F1	Stokes	G-R	72	N	95,96
Superset	F1	Stokes	G-R	64	TbMV	94,96
Гаzza	F1	Nunhems	G-Y	NA	NA	95,96
X3R Camelot	F1	Petoseed	G-R	74	TbMV,BLS(1,2,3)	94,95,96
X3R Wizard	F1	Petoseed	G-R	NA	BLS(1,2,3),TbMV	96
Zerto	F1	Nunhems	G-R	NA	TbMV	94,95,96

Type: F1 = hybrid; OP = open pollinated.

²Fruit Color: G = green; Y = yellow; Bk = black; Br = brown; W = white; O = orange; R = red; P = purple; Pk = pink.

³From seed catalogues; NA = not available.

Disease resistance/tolerance: BLS (Race No.) = Bacterial Leaf Spot; PVY = Potato Virus Y; PEV = Potato Etch Virus; TbMV = Tobacco Mosaic Virus; TbEV = Tobacco Etch Virus; PMV = Pepper Mottle Virus; N = none; NA = not available.

Formerly XPH 12101.

Formerly XPH 12113.

Weed control consisted of applications of Lexone 4L and Treflan (each at a rate of one pint per acre) on April 16. Insect control was provided by applications of Asana (at a rate of eight ounces per acre) on July 5 and 13; Ambush 2EC (at a rate of eight ounces per acre) on June 15; Thiodan 3EC (at a rate of 1.5 pints per acre) on June 5 and 19; and Phaser (at a rate of 1.5 pints per acre) on July 20, July 27, and Aug. 2.

Fungicide applications consisted of Manzate (at a rate of three pounds per acre) on June 1, June 5, and July 5; Dithane DF (at a rate of two pounds per acre) on May 25 and June 19; Ridomil MZ58 (at a rate of three pounds per acre) on June 20; Kocide (at a rate of three pounds per acre) on June 1, June 10, June 15, June 19, June 26, July 5, and Aug. 9; and Manex (at a rate of 1.5 quart per acre) on June 10, June 15, June 26, July 13, and Aug. 9.

At NAHS, beds were furnigated with 98% Methyl Bromide plus 2% Chloropicrin at a rate of 200 pounds per acre on April 27. Fertilization consisted of a preplant application (per acre) of 130 pounds of N.

Insect control consisted of applications of Dimethoate (at a rate of two pints per acre) on June 7; Asana XL (at a rate of 9.6 ounces per acre) on June 3,

Table 3. Defoliation Ratings of Bell Peppers due to Bacterial Leaf Spot¹

Variety	EVSRC	NAHS
Acapulco	NP	20
Admiral	2	NP
Boyton Bell	2	7
Capistrano		13
Chocolate Beauty	20	NP
Enterprise		5
Figaro	NP	23
Goldcoast		NP
King Arthur	5	23
Orange Grande		NP
Purple Beauty		NP
Red Dawn	NP	30
Redwing		6
Robin	NP	25
Superset	NP	10
Tazza	30	NP
X3R Camelot	5	3
X3R Wizard	6	5
Zerto	20	NP

'Mean of four ratings on Aug. 21 at EVSRC. and Aug. 13 at NAHS. No defoliation and total defoliation rated as 0 and 100%, respectively. Pepper pods are prone to severe sun burn at defoliation rates above 20%. Differences in defoliation rates across locations for the same variety may be due to differences in the severity of the infection or the race of Bacterial Leaf Spot (1,2,3 or other) present. NP = not planted at that location.

Variety	Early marketable wt.	Early fancy wt.	Early US#1 wt.	Early US#2 wt.	Early fancy no.	Early US#1 no.	Early US#2 no.
	lb./a.	lb./a.	lb./a.	lb./a.	no./a.	no./a.	no./a.
			E.V. Smith Rese	arch Center			
Zerto	13.628	2,120	11.508	16,474	3,939	33,698	64,346
King Arthur	13,212	3,188	10.024	13,062	9,441	30,067	50,692
Boyton Bell	10,801	2,452	8,349	15,358	6,391	24,112	53,016
Tazza	9,349	1,237	8,112	12,489	3,486	23.531	48.514
Enterprise (Red	1) 9,298	1,326	7,972	12,988	3,486	22.465	47,352
Enterprise (Gre	een)9,043	2,328	7,297	15,722	4,648	21,352	58.826
X3R Wizard	8,166	1,880	6,286	14,299	4,503	14.961	44,592
X3R Camelot.	6,660	1,275	5,704	10,433	3,292	14,525	37,475
Admiral	6,021	2,680	4,681	12,355	8,715	14,816	54,033
Orange Grande	4,441	857	4,227	6,504	2,324	11,184	28,033
	uty 3,907	3,543	3,022	16,144	12,782	11,620	73,787
Goldcoast	3,610	755	3,044	12,732	1,743	7.263	45,173
Purple Beauty	2,200	0	2,200	11,572	0	7,553	49,966
	0.49	0.24	,		0.37		
CV	53	88			82		
lsd	5,917	2,495			6,068		
		North	ı Alabama Hortic	ulture Substation	,		
Red Dawn	10,662	4.640	6.021	3,703	16,204	25,013	15,551
Boyton Bell	9,513	5.668	3,845	2,522	15.878	13,811	10,658
	8,376	4,347	4,029	2,797	14,355	11,528	7,830
Redwing	8,031	3,826	4,205	2,173	10,440	14,138	9,353
	7,875	3,210	4,664	3,259	12,506	20,445	17,726
King Arthur	7,248	3,902	3,346	2,137	10,331	10,658	8,809
	7,135	3,972	3,164	1,652	10,984	11,854	7,504
	7,126	4,601	2,525	1,601	11,854	9,353	6,743
	5,999	2,669	3,330	1,506	7,721	21,424	6,743
	4,852	2,798	2,054	1,208	8,809	7,830	4,894
Robin	2,493	1,383	1,109	1,192	4,785	5,438	5,873
	2,471	1,277	1,194	781	3,480	4,350	3,589
	0.88	0.94	•		0.48		
	30	35	*		43		
lsd	3,643	2,667			6,553		

¹Cumulative productions of the first four harvests (July 19, July 30, Aug. 7, and Aug. 13 at EVSRC; and June 10 and Aug. 28 at NAHS). Differences in variety performance among locations are due to factors such as weather, soil type, or cultural practices. Results collected at one site should not be compared to results collected at another site.


June 7, June 21, July 3, July 12, July 19, July 26, and Aug. 2; Thiodan (at a rate of 2.5 pounds per acre) on July 12; and Lannate (at a rate of three pints per acre) on July 19, July 26, and Aug. 2. Fungicides used were Bravo 720 (at a rate of two pints per acre) on June 3 and 7; Dithane F-45 (at a rate of 2.4 quarts per acre) on June 18, June 21, June 28, and July 3; and Kocide 101 (at a rate of three pounds per acre) on June 18, June 21, and July 3.

Plots were harvested five times between July 19 and Aug. 21 at EVSRC, and on June 10 and Aug. 28 at NAHS. At both locations, fruits were harvested at the maturegreen color stage, weighed and graded (Tables 4 and 5), using the standards of the Sweet Pepper Grader's Guide (Circular ANR-783 of the Alabama Cooperative Extension Service).

Variety	Total market. wt. ²	Total fancy wt.	Total US#1 wt.	Total US#2 wt.	Total cull	Total fancy no.	Total US#1 no.	Total US#2 no.	Ind. fancy fruit wt. ²
	lb./a.	lb./a.	lb./a.	lb./a.	lb./a.	no./a	no./a.	no./a.	lb.
			E.V.	Smith Resea	rch Center				
King Arthur	14,261	3,188	11,073	16,582	9,957	9,441	33,553	66,960	0.34
Zerto	14,005	2,120	11,885	17,775	9,193	4,084	34,860	71,608	0.42
Boyton Bell	11,345	2,452	8,892	18,146	11,225	6,391	25,709	66,670	0.41
Enterprise (Red)	10,138	1,326	8,812	15,594	13,957	3,873	24,983	59,698	0.35
Tazza	9,417	1,237	8,179	13,919	13,103	3,486	23,821	56,357	0.35
Enterprise (Green)		2,328	7,501	17,845	11,540	4,648	21,933	68,268	0.43
X3R Wizard	8,745	1.880	6,865	15,706	11,642	4,503	16,994	51,854	0.41
X3R Camelot	7,530	1,275	6,574	13,110	10,155	3,486	17,721	49,530	0.38
Admiral	6,210	2,680	4,870	14,558	13,113	8,715	15,542	64,491	0.37
Orange Grande	4,521	857	4,307	7,588	16,483	2,324	11,475	33,117	0.37
Chocolate Beauty	4,122	3,543	3,236	17,522	13,976	12,782	12,492	81,195	0.28
Goldcoast	3,722	755	3,156	14,766	9,564	1,743	7,553	54,759	0.43
Purple Beauty	2,200	0	2,200	11,722	14,290	0	7,553	50,983	0.29^{3}
R²	0.51	0.23		·	,	0.36		ŕ	0.36
CV	51	87				81			21
lsd	6,001	2,640				6,106			0.11
			North Alab	ama Horticu	lture Subs	tation			
Red Dawn	10,662	4,640	6,021	3,703	3,943	16,204	25,013	15,551	0.28
Boyton Bell	9,513	5,668	3,845	2,522	3,608	15,878	13,811	10,658	0.35
X3R Wizard		4,347	4,029	2,797	3,663	14,355	11.528	7,830	0.32
Redwing		3,826	4,205	2,173	3,944	10,440	14,138	9,353	0.37
Super Set		3,210	4,664	3,259	6,113	12,506	20,445	17,726	0.26
King Arthur		3,902	3,346	2,137	3,628	10,331	10.658	8,809	0.37
Figaro		3,972	3,164	1,652	2,675	10,984	11.854	7,504	0.36
Acapulco		4,601	2,525	1,601	3,278	11,854	9,353	6,743	0.39
Enterprise		2,669	3,330	1,506	3,100	7.721	21,424	6,743	0.34
X3R Camelot	,	2,798	2,054	1,208	3,290	8,809	7,830	4,894	0.32
Robin		1,383	1,109	1,192	2,223	4,785	5,438	5,873	0.28
Capistrano		1,277	1,194	781	1,893	3,480	4,350	3,589	0.38
R ²		0.94	-,		-,	0.48	.,		0.49
CV		35				43			14
lsd		2,667				6,553			0.06

¹Harvest dates were July 19, July 30, Aug. 7, Aug. 13, and Aug. 21 at EVSRC; and June 10 and Aug. 21 at NAHS. Differences in variety performance among locations are due to factors such as weather, soil type, or cultural practices. Results collected at one site should not be compared to results collected at another site.

²Marketable yield and individual fruit weight were determined as fancy + US#1 grades. ³US#1.



Small Melons for Alabama: Cantaloupes and Honey Dews

ERIC SIMONNE, RANDY AKRIDGE, JIM BANNON, BOBBY BOOZER, DAVID DUBOIS, JOE KEMBLE, JIM PITTS, AND JIMMY WITT

Small melon (cantaloupe, honey dew, French Charentais) variety trials were conducted at the Brewton Experiment Field (BEF) in Brewton, E.V. Smith Research Center (EVSRC) Horticulture Unit near Shorter, Piedmont Substation (PS) in Camp Hill, and Chilton Area Horticulture Substation (CAHS) in Clanton (Tables 1 and 2).

Selected varieties of small melons were direct seeded in single rows on three-foot-wide beds, spaced within rows at 3.5 to four feet. At all locations, plastic mulch and drip irrigation were used. At PS, small melons were grown as a third crop following cabbage (fall 1994) and bell pepper (spring 1995). At BEF, EVSRC, and CAHS, the plastic was new. Plastic color was black at BEF and CAHS, and white at EVSRC and PS. Planting dates were April 26 at BEF, May 16 at EVSRC, June 18 at PS, and May 9 at CAHS.

At BEF, beds were fumigated with methyl bromide two weeks before planting. Fertilization consisted of a preplant application of 13-13-13 at a rate of 450 pounds per acre and of weekly injections of seven pounds of nitrogen (N) as calcium nitrate [Ca(NO₃)₂] and potassium nitrate (KNO₃) between May 21 and July 11. A total of 56 pounds per acre of N was injected. Bravo 720 fungicide (at a rate of three pints per acre) and Lannate LV insecticide (at a rate of two pints per acre) were applied on June 7, June 13, June 25, and July 10.

At EVSRC, preplant fertilization broadcast applied on April 9 provided (per acre) 50 pounds of N and phosphorus (P₂O₃), and 100 pounds of potassium (K₂O) as 10-10-20. On April 10, beds were fumigated with methyl bromide at a rate of 400 pounds per acre. Between May 16 and Aug. 1, six pounds of N were injected weekly, alternatively from 20-20-20, Ca(NO₃)₂ and KNO₃. A total of 72 pounds of N was injected.

Preplant herbicide was Sonalan (at a rate of 4.5 pints per acre) applied on April 16. Insect control was provided by applications of Thiodan 3EC (at a rate of 1.5 pints per acre) on June 5, June 19, and July 5; and Asana XL (at a rate of eight ounces per acre) on June 26. Fungicides used were Dithane DF (at a rate of two pounds per acre) on May 25 and June 19; Kocide (at a rate of three pounds per acre) on June 1, June 5, June 10, June 26, and July 5; Manzate 200 DF (at a rate of three pounds

Table 1. Ratings of 1996 Small Melon Variety Trials								
Location	BEF	EVSRC	PS	CAHS				
Weather	5	5	5	5				
Fertility		5	4	5				
Irrigation	5	5	5	5				
Pests	5	5	4	5				
Overall	5	5	3	5				

per acre) on June 5 and 26; and Manex (at a rate of 1.5 quarts per acre) on June 10. Plants were also sprayed with Guthion 35W (at a rate of two pounds per acre) on May 25.

At CAHS, fertilization consisted of a preplant application (per acre) of 54 pounds of N and K_2O and weekly injection ranging between seven and 14 pounds of N and K_2O between May 1 and July 10. A total of 160 pounds of N and K_2O were injected during the growing season.

Insect control was provided by applications of Thiodan (at a rate of one pint per acre) on May 22 and 30; and Lannate LV (at a rate of two pints per acre) on June 5, June 12, June 21, June 28, July 3, July 24, and Aug. 3. Fungicides used were Kocide (at a rate of 2.7 pounds per acre) and Maneb 80 (at a rate of 1.5 pounds per acre) on May 22, May 30, June 5, June 12, June 21, June 28, July 3, July 24, and Aug. 3; and Ridomil/Bravo 81W (at a rate of two pounds per acre) on Aug. 8.

At PS, plots were fertilized weekly through the drip lines at a rate of 10 pounds of N from 20-20-20 the first two weeks, and at a rate of five pounds of N, alternatively with 20-10-20 and Ca(NO₃)₂ thereafter. No sprays were used.

Harvesting small melons at an over-ripe stage may reduce shelf-life and increase the risk of splitting during transportation. Flavor may also be adversely affected. Selected cantaloupe varieties may be harvested at half-slip. Honey dews do not slip naturally from the vine and are considered vine-ripened when the pubescence on the melon falls and/or when rind color changes from green to yellowish. Honey dews may be harvested at an immature stage; they will continue to ripen and become sweeter during storage. Hence, sugar content at harvest is not a good indicator of sweetness at maturity. French

Charentais melons may be harvested when the distal end becomes soft to the touch, while the melon still shows a green appearance.

Melons were harvested and graded on July 3, July 11, and July 18 at BEF; July 8, July 11, July 15, July 16, July 19, July 22, July 25, July 29, and Aug. 1 at EVSRC; on Aug. 20 at PS; and on July 12, July 16, July 19, July

22, July 24, July 26, July 29, July 31, Aug. 2, and Aug. 6 at CAHS (Table 3). At PS, small melons were harvested before optimum time because of deer pressure. On eight representative melons of each variety at each location, soluble-solid content was determined with a hand-held refractometer. Soluble-solid content is a practical measurement of sweetness.

	TABLE 2	. Seed Source, Fru of Selectei		•		EARLINESS	
Variety	Туре	Seed source	Rind aspect ¹	Flesh color ²	Days to harvest ³	Disease claims ⁴	Years evaluated
		Ca	intaloupe (Mi	ıskmelon)			
AC-82-37-RNL	OP	Auburn U.	N	0	NA	NA	94,95,96
Allstar	F1	Harris Seeds	N	О	NA	NA	96
Athena	F1	Sandoz Rogers	N .	O	80	PM,F	94,95,96
AUrora		Auburn Ü.	N	О	75	NA	95,96
Cordele	F1	Asgrow	N/Su	О	85	PM,F	94,95,96
Durango		Petoseed	N	0	83	PM,F,S	96
Eclipse		SeedWay/Petoseed	N	О	85	PM,F	96
Hi-Mark		Petoseed	N	О	83	PM,S	94,95,96
Laredo	F1	Petoseed	N	0	82	PM,S	96
Mission	F1	Asgrow	N	О	80	PM,S	94,95,96
Pacstart	F1	Asgrow	N	O	85	PM	96
SME 3118	F1	Sakata	N	O	85	F,PM	96
Sparkle ⁵		Ferry-Morse	N	О	NA	F,PM,DM	94,95,96
Starship	F1	Harris Seeds	N/Su	O .	86	F,PM	95,96
Superstar		Harris Seeds	N/Su	О	86	F	94,96
•			French Chai	rentais			
Acor	F1	Vilmorin	Su	O	75	F	95,96
Alienor	F1	Vilmorin	Su	О	75	F,TB	95,96
Savor		Vilmorin	Su	O	75	F,PM	95,96
			Honey D	ew		,	
Daybreak	F1	Harris Seeds	Sm	Gr	NA	F,PM	96
Earli-Dew		Petoseed	Sm	Gr	80	F	95,96
Honey Brew	F1	Sakata	Sm	Gr	90	F,PM,DM	96
Magic-to-Dew		A&C	Sm	Gr	92	F,PM	96
Morning Dew		Harris Seeds	Sm	Gr	96	F,DM,PM	95,96
Moonshine		Asgrow	Sm	Gr	80	F	96
Morning Ice		Harris Seeds	Sm	Gr	84	F,PM	95,96
Passport ⁶		Stokes	Ro	Gr	75	Ant,GSB	96
£			Other Me	lons	-		
Iberix (Spanish)	OP	Vilmorin	Sm	Gr	NA	NA	95,96
Lutina (Canary)		Nunhems	Sm	Y	88	F	95,96

Rind aspect: Sm = smooth; N = netted; Su = sutured.

²Flesh color: O = Orange; Gr = Green; Y = Yellow.

³From seed catalogues; NA = not available.

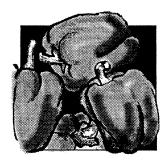
 $^{^4}$ Disease claims: \tilde{F} = Fusarium Wilt; PM = Powdery Mildew; Ant = Anthracnose; DM = Downy Mildew; S = Sulfur; NA = not available.

Formerly FMX 165.

⁶Honey Dew x Galia cross.

Variety Type Marketable yield Marketable fruits Individual fruit wt. Soluble solids Cull wt.										
Variety	Type	Marketable yield	Marketable fruits	Individual fruit wt.	Soluble solids	Cull wt.				
	•	lb./a.	no./a.	lb.	°Brix	lb./a.				
			vton Experiment Fie							
Morning Ice		31,798	3,924	8.1	11.0					
Daybreake		31,030	3,870	8.0	8.8					
Eclipse		27,953 26,942	4,687 5,777	6.0 4.7	10.5 10.6					
Passport Cordele		24,912	4,306	5.9	8.8					
Starship		23,767	5,123	4.7	8.8					
Lutina		23,707	4,469	5.3	9.5	•				
Magic-to-Dew		22,217	3.107	7.1	8.8					
Superstar		21,320	4,469	4.9	10.3					
Allstar		19,089	5,287	3.7	9.8					
Earli-Dew		18,868	4,524	4.3	13.8					
HMX 2608		18,868	4,306	4.4	8.5					
Moonshine		14.036	2,180	6.7	9.5					
Hi-Mark		13,396	3,761	3.7	10.5					
Iberix		10,227	1,908	5.3	8.5					
		0.64	0.62	0.79	0.79					
			23	15	11					
			1,328	1.2	1.7					
		P	iedmont Substation							
Iberix	Spanish Melon	30,513	5,188	5.9						
Eclipse		19,547	3,320	5.8						
Earli-Dew		17,029	3,458	6.0						
Honey Brew	Honey Dew	15,386	2,075	7.7						
Daybreake	Honey Dew	15,347	2,905	5.8						
Passport	Cantaloupe	12,817	3.320	4.0						
Acor	F. Charentais	11,841	3,458	3.3	••					
Lutina	Canary Melon	9,773	1,660	6.1						
Morning Ice	Honey Dew	9,483	2,075	4.6						
Morning Dew	Honey Dew	8,708	1.383	7.2						
Cordele	Cantaloupe	7,546	1.522	5.2						
Alienor	F. Charentais	4,731	1.868	2.6						
SME 3118	Cantaloupe	3,756	1,038	3.6						
Hi-Mark	Cantaloupe	2,117	623	3.3	••					
	······································		0.45	0.68						
			69	26						
lsd		6,247	1,330	2.0						
		E.V.	Smith Research Cer							
Pacstart	Cantaloupe	52.281	8,575	6.1	7.5	6,581				
Athena	Cantaloupe	49,508	10,137	4.9	9.8	5,348				
HMX 2608	Cantaloupe	48,546	9,483	5.1	6.8	5,156				
Cordele	Cantaloupe	47,665	8,829	5.5	8.7	3,259				
Durango	Cantaloupe	47,568	10,846	4.4	9.8	4,988				
Starship		46,364	8,775	5.3	9.9	9,433				
Hi-Mark	Cantaloupe	44,301	11,718	3.8	9.8	2,967				
Mission	Cantaloupe	43,466	13,462	3.2	8.8	3,907				
SME 3118		39,714	8.720	4.7	9.0	5,622				
AC-82-37-RNL		38,129	14,552	2.6	9.5	1,865				
FMX 217	Cantaloupe	37,773	7,412	5.1	12.2	6,201				
Laredo		35,331	10,900	3.3	9.7	4,561				
AUrora		34,521	10,028	3.4	7.1	9,883				
Superstar		34,057	5,232	6.5	7.8	7,581				
	-		0.63	0.82	0.62					
			21	13	14					
lsd			2,933	0.9	1.9					
			rea Horticulture Su		^					
Cordele		44,801	8,611	5.2	9.4					
Starship		44,221	10,192	4.3	9.7					
Pacstart		42,481	8,012	5.2	8.6					
FMX 217		40.873	8,448	5.0	13.8					
Allstar		40,254	11,990	3.4	10.5					
FMX 165		35,130	8,339	4.2	9.5					
Laredo		34,182	12,154	2.8	9.9					
HMX 2608		32,629	8,339	3.9	9.5					
Durango		31,534	9,102	3.4	9.8					
Hi-Mark		31,507	10,192	3.1	10.1					
AC-82-37-RNL		30,029	11,336	2.6	12.4					
Mission		29,906	9,647	. 3.1	10.6					
AUrora	Cantaloupe	29,528	8,012	3.7	9.2					
SME 3118		28,686	8,611	3.3	10.1					
			0.43	0.88	0.69					
CV		22	20	9	10					
		11,202	2,668	1.1	1.5					

¹Differences in variety performance among locations are due to factors such as weather, soil type, or cultural practices. Results collected at one site should not be compared to results collected at another site.



Colored Pepper Varieties Respond Differently to Bacterial Leaf Spot Infection

ERIC SIMONNE, BOBBY BOOZER, JOE LITTLE, JIM PITTS, AND MARVIN RUF

Colored pepper variety trials were conducted at the Lower Coastal Plain Substation (LCPS) in Camden, Chilton Area Horticulture Substation (CAHS) in Clanton, and Sand Mountain Substation (SMS) in Crossville (Tables 1-3).

Five-week-old peppers were transplanted on May 27 at LCPS, and on May 15 at CAHS and SMS. Peppers were planted in double rows at CAHS, and in single rows at LCPS and SMS. Peppers were grown on bare ground at LCPS and SMS, while black plastic mulch and drip irrigation were used at CAHS. At all locations, within-row spacing was one foot, creating a stand of approximately 14,600 plants per acre at CAHS, and 7,300 plants per acre at LCPS and SMS.

At LCPS, preplant fertilization consisted (per acre) of 200 pounds of 0-20-20 and 70 pounds of nitrogen (N) as ammonium nitrate (NH₄NO₃). Preplant herbicide was Treflan (at a rate of one pint per acre) applied in early

Table 1. Ratings of 1996 Colored Bell Pepper Variety Trials									
Location	LCPS	CAHS ¹	SMS						
Weather	4	5	5						
Fertility	5	5	5						
Irrigation	5	5	5						
Pests	5	3	5						
Overall	4	4	5						

May. Plots were sidedressed with calcium nitrate [Ca(NO₃)₂] at a rate of 30 pounds of N per acre weekly between June 11 and Sept. 11. Total sidedress application was 270 pounds of N per acre. Alleys between plots were cultivated as needed to control weeds. No insecticide or fungicide was needed. Water was provided as needed through the drip system.

Table 2. Seed Source, Fruit Characteristics, and Relative Earline	SS
OF SELECTED COLORED BELL PEPPER VARIETIES	

Variety	Type ¹	Seed source	Color ²	Days to harvest ³	Disease tolerance/resistance ⁴	Years evaluated
Admiral	Fl	Sandoz Rogers	G-Y	76	TbMV,BLS(1,2),PVY	95,96
Black Bird	F1	Stokes	G-Bk-R	- 73	N	94,95,96
Blue Jay	F1	Stokes	P-R	73	N	94,95,96
Canary		Stokes	G-Y	72	TbMV	94,95,96
Capistrano	OP	Petoseed	G-R	74	TbMV	96
Chocolate Beauty	F1	Petoseed	G-Br-R	85	TbMV	94,96
Chocolate Bell		Stokes	G-Br-R	75	N	95,96
Dove	F1	Stokes	W-Pk-O	71	N	94,95,96
Enterprise ⁵	F1	Asgrow	G-R	. 77	TbMV,BLS(1,2,3)	95,96
Goldcoast6	F1	Asgrow	G-Y	74	TbMV,BLS(1,2,3)	95,96
Gold Finch	F1	Stokes	W-Y-R	72	N	96
King Arthur	F1	Petoseed	G-R	72	TbMV,PVY,BLS(2),TbEV	94,95,96
Lilac	F1	Sandoz Rogers	P-R	68	TbMV	94,95,96
Orange Grande	Fl	Stokes	G-O	76	TbMV	95,96
Purple Beauty		Petoseed	Bk	74	TbMV	96
Tazza		Nunhems	G-Y	NA	NA	95,96
X3R Camelot	F1	Petoseed	G-R	74	TbMV,BLS(1,2,3)	94,95,96
Zerto	F1	Nunhems	G-R	NA	TbMV	94,95,96

¹Type: F1 = hybrid; OP = open pollinated.

Fruit color: G = green; Y = yellow; Bk = black; Br = brown; W = white; O = orange; R = red; P = purple; and Pk = pink.

³From seed catalogues; NA = not available.

Disease resistance/tolerance: BLS (Race #) = Bacterial Leaf Spot; PVY = Potato Virus Y; PEV = Potato Etch Virus; TbMV = Tobacco Mosaic Virus; TbEV = Tobacco Etch Virus; PMV = Pepper Mottle Virus; N = none; and NA = not available.

Formerly XPH 12101.

Formerly XPH 12113.

At CAHS, fertilization consisted of a preplant application (per acre) of 54 pounds of N and potassium (K_2O) and weekly injection ranging between seven and 14 pounds of N and K_2O between May 1 and July 10. A total of 160 pounds of N and K_2O were injected during the growing season.

Insect control was provided by applications of Thiodan (at a rate of one pint per acre) on May 22 and 30; and Lannate LV (at a rate of two pints per acre) on June 5, June 12, June 21, June 28, July 3, and Aug. 3. Fungicides used were Kocide (at a rate of 2.7 pounds per acre) and Maneb 80 (at a rate of 1.5 pounds per acre) on May 22, May 30, June 5, June 12, June 21, June 28, July 3, and Aug. 3; and Ridomil/Bravo 81W (at a rate of two pounds per acre) on Aug. 8.

At SMS, NH₄NO₃ (at a rate of 150 pounds per acre) and a 8-24-24 fertilizer (at a rate of 250 pounds per acre) were applied preplant on May 20. Peppers were weekly sidedressed with Ca(NO₃)₂ (at a rate of 200 pounds per acre) on June 6, June 20, July 3, July 17, July 24, Aug. 8, and Aug. 14; NH₄NO₃ (at a rate of 100 pounds per acre) on July 10, and 13-13-13 (at a rate of 200 pounds per acre) on Aug. 14. Plots were overhead irrigated as needed.

Preplant herbicide was Treflan 4EC applied on May 21 at a rate of 1.5 pints per acre. Insect control was provided by applications of Sevin (at a rate of one quart per acre) on June 13, 21, and 23; Asana (at a rate of eight ounces per acre) on July 2, July 4, July 22, Aug. 2, and Aug. 16; and Phaser (at a rate of 1.5 pints per acre) on June 14, July 12, and Aug. 9. Kocide 101 fungicide was applied on June 4 and 2 at a rate of 1.5 pounds per acre. On June 26, Maneb fungicide was applied at a rate of 1.5 pounds per acre.

Table 3. Defoliation Ratings of Colored Bell Peppers Attributed to Bacterial Leaf Spot¹

Variety	LCPS	CAHS	SMS
Admiral	NP	40	NP
Black Bird	0	10	0
Blue Jay	0	NP	0
Canary	0	NP	0
Chocolate Beauty	0	20	0
Chocolate Bell	NP	50	NP
Dove	0	, NP	0
Enterprise		NP	0
Gold Finch	0	NP	0 .
King Arthur		27	0
Orange Grande	0	70	0
Purple Beauty		35	0
Tazza		70	NP
Goldcoast	0	10	0
X3R Camelot	NP	0	0

¹Mean of four ratings taken on Aug. 23 at LCPS, Aug. 21 at EVSRC and CAHS, and Aug. 13 at SMS. No defoliation and total defoliation are rated as 0 and 100%, respectively. Pepper pods are prone to severe sun burn at defoliation rates above 20%. Differences in defoliation rates across locations for the same variety may be due to differences in the severity of the infection or the race of bacterial leaf spot (1,2,3 or other) present. NP = not planted at that location.

At all locations, fruits were harvested at the twothirds colored stage, weighed, and graded using the standards of the *Sweet Pepper Grader's Guide* (Circular ANR-783 of the Alabama Cooperative Extension Service). Plots were harvested nine times between July 18 and Sept. 10 at LCPS; three times between July 25 and Aug. 20 at CAHS; and six times between June 11 and Aug. 30 at SMS. Early production included the first four harvests (Tables 4 and 5).

Variety	Early marketable wt. ²	Early fancy wt.	Early US#1 wt.	Early US#2 wt.	Early fancy no.	Early US#1 no.	Early US#2 no.
	lb./a.	lb./a.	lb./a.	lb./a.	no./a.	no./a.	no./a.
		Le	ower Coastal P	lain Substation	1		
King Arthur (Red)	7,488	2,144	5,344	179	5,329	17,924	969
King Arthur (Gree	en) 4,349	364	3,985	814	1,246	16,874	6,229
Black Bird	3,835	117	3,718	1,222	296	14,484	7,833
Dove	3,607	31	3,576	2,045	115	17,325	15,719
Enterprise (Green)		123	2,628	646	340	10,532	4,190
Blue Jay	2,436	0	2,436	2,863	0	12,304	17,201
Gold Finch	1,525	0	1,525	1,231	0	7,983	10,071
Canary	1,219	0	1,219	0	0	3,488	0
Purple Beauty		0	1,069	1,776	0	4,574	14,724
Orange Grande		181	298	440	513	1,026	1,026
Goldcoast		0	0	71	0	0	459
₹²		0.59		•	0.63	-	
ZV		134			125		
sd		206			531		
			on Area Horti	culture Substa			
3R Camelot (Re	d) 17.653	4,870	12,783	8,870	11,765	39,653	38,201
3R Camelot (Re		1,068	14,002	11,395	2,905	49,966	55,631
King Arthur (Red		435	12,260	13,973	1,162	46,044	76,111
Chocolate Beauty		1,051	11.140	12,649	3,050	39,218	66,670
Black Bird		836	10.321	15,256	2,179	37,765	81,631
azza		1,057	8,197	9,259	3,196	32,536	55,776
King Arthur (Gree		145	8,324	12,870	436	32,827	77,709
Goldcoast		308	5,799	5,718	872	19,609	28,614
Chocolate Bell		0	2,920	9,694	0	11,330	43,430
		104	2,664	12,945	291	11,184	84,390
Purple Beauty Admiral		110	2,456	5,521	291	9,587	32,972
Orange Grande		0	2,404	9,329	0	12,201	56,648
71 alige Grande		0.62	2,404	9,329	0.60	12,201	50,046
CV		139			134		
sd	0,304	1,653			4,177		
			Sand Mountai				
K3R Camelot (Gr		948	6,430	648	2,121	25,099	4,124
Dove		0	5,623	1,626	0	26,848	13,654
Enterprise		487	4,511	1,010	1,090	16,895	6,813
Gold Finch		108	4,792	933	317	25,843	7,769
Black Bird		103	4,213	1,628	233	20,928	14,998
Purple Beauty		0	4,037	3,133	0	19,537	25,277
King Arthur (Gree		100	3,903	1,211	242	15,623	7,872
Canary		154	3,547	1,095	317	14,745	8,086
Blue Jay		0	3,135	2,804	0	17,803	23,859
K3R Camelot (Re		251	2,551	918	654	11,009	7,521
Goldcoast		42	2,570	852	119	11,228	6,331
Orange Grande	1,794	0	1,794	1,717	0	8,607	13,137
Capistrano	1,663	43	1,619	763	115	7,802	5,737
King Arthur (Red) 1,648	574	1,075	1,112	1,246	3,397	6,908
Chocolate Beauty		291	750	843	698	2,442	6,162
R ²		0.58			0.54		
CV		132			139		
sd	1 102	348			851		


¹Cumulative productions of the first four harvests. Harvest dates were July 18, July 23, Aug. 2, Aug. 9, Aug. 14, Aug. 22, Aug. 29, Sept. 4, and Sept. 10 at LCPS; July 25, Aug. 5, and Aug. 20 at CAHS; and June 11, June 23, July 2, July 13, July 23, and July 30 at SMS. Differences in variety performance among locations are due to factors such as weather, soil type, or cultural practices. Results collected at one site should not be compared to results collected at another site.

 2 Marketable yield and individual fruit weight were determined as fancy + US#1 grades.

	Total	Total	Total US#1 wt.	Total	Total cull	Total	Total	Total	Individual
marke	etable wt.	fancy wt.	US#1 Wt.	US#2 wt.	cuii	fancy no.	US#1 no.	US#2 no.	fancy fruit wt.
I.E.	b./a.	lb./a.	lb./a.	lb./a.	lb./a.	no./a.	no./a.	no./a.	<i>lb</i> .
			Lower	Coastal Plai	n Substatio	n			
King Arthur (Red) 60	0,798	25,679	35,119	2,942	10,300	58,618	109,000	19,862	0.43
Canary 39	9,105	822	38,283	5,714	11,980	1,744	112,052	33,572	0.46
Orange Grande29	9,381	181	29,200	6,858	23,858	513	96,433	34,880	0.35
Black Bird23	3,427	346	23,081	8,415	1,194	887	385,601	57,641	0.39
Goldcoast 22	2,700	4,529	18,171	783	4,719	10,556	53,697	4,589	0.44
King Arthur (Green) 19	9,173	1,780	17,393	1,836	1,091	4,983	63,192	13,476	0.36
Blue Jay 16	5,980	0	16,980	9,068	715	0	52,678	66,296	0.32^{2}
Enterprise (Green) 14	4,500	204	14,296	2,812	737	566	52,546	16,308	0.35
Dove 14	4,412	71	14,340	6,925	674	459	72,514	55,074	0.21
Purple Beauty 11	1,157	0	11,157	10,835	346	0	48,174	77,908	0.23^{2}
Gold Finch	8,814	47	8,768	6,076	706	123	46,302	47,407	0.38
R ²	0.63	0.90	0.88	0.91		0.64			
CV	29	62	36	61		17			
lsd4	1,994	1,203	771	2,821		4,761			
				rea Horticul					
X3R Camelot (Red) 17	7,653	4,870	12,783	8,870	3,361	11,765	39,653	38,201	0.45
X3R Camelot (Green)15	5,070	1,068	14,002	11,395	2,937	2,905	49,966	55,631	0.39
King Arthur (Red) 12	2,696	435	12,260	13,973	3,535	1,162	46,044	76,111	0.41
Chocolate Beauty 12	2,191	1,051	11,140	12,649	3,512	3,050	39,218	66,670	0.39
Black Bird11	1,157	836	10,321	15,256	4,400	2,179	37,765	81,631	0.41
Tazza		1,057	8,197	9,259	2,090	3,196	32,536	55,776	0.37
King Arthur (Green) 8	3,469	145	8,324	12,870	2,694	436	32,827	77,709	0.37
Goldcoast		308	5,799	5,718	2,612	872	19,609	28,614	0.39
Chocolate Bell		0	2,920	9,694	3,884	0	11,330	43,430	0.24^{2}
Purple Beauty2		. 104	2,664	12,945	5,793	291	11,184	84,390	0.40
Admiral		110	2,456	5,521	3,228	291	9,587	32,972	0.42
Orange Grande		0	2,404	9,329	1,712	0	12,201	56,648	0.20^{2}
R ²		0.62	0.40	0.60		0.66			
CV		139	44	134		6			
lsd	5,304	1,649	2,225	4,177		5,841			
				d Mountain S					
X3R Camelot (Green)9	9,345	1,282	8,063	1,801	677	2,946	32,641	13,080	0.43
Enterprise	9,142	487	8,654	2,584	299	1,090	34,608	17,440	0.48
Dove	7,784	0	7,784	4,642	1,670	0	39,240	41,764	0.20^{2}
Blue Jay		0	7,001	8,066	2,074	0	42,389	79,691	0.17^{2}
King Arthur (Green)	6,987	396	6,591	2,898	1,167	969	29,067	21,921	0.40
Canary		578	6,179	1,604	943	1,268	23,465	10,781	0.43
Gold Finch		353	6,331	1,895	900	951	32,977	16,806	0.36
Black Bird		103	5,714	3,829	796	233	28,718	43,367	0.44
X3R Camelot (Red)		1,737	3,742	1,132	1,561	3,815	14,715	8,502	0.45
Chocolate Beauty		1,338	4,123	1,312	2,455	3,139	14,068	8,836	0.42
Purple Beauty		0	4,982	5,336	955	0	24,946	55,079	0.20^{2}
Orange Grande		631	3,573	1,799	2,094	1,585	14,496	13,590	0.40
King Arthur (Red)		2,093	1,881	1,112	2,571	4,303	5,662	6,908	0.49
Goldcoast		313	3,258	881	2,418	717	13,259	6,570	0.45
Capistrano		729	2,717	1,299	1,706	1,492	11,244	8,261	0.49
R ²		0.59	0.65	0.56		0.52			
CV		94	38	98		9			
lsd	2,864	878	786	2,016		650			

¹Differences in variety performance among locations are due to factors such as weather, soil type, or cultural practices. Results collected at one site should not be compared to results collected at another site.

²From US#1.



'General Lee' Among Top Marketable Yielders in Slicer Cucumber Trial for Third Year

ERIC SIMONNE, EMMETT CARDEN, ARNOLD CAYLOR,
JOE KEMBLE, RONNIE McDANIEL, AND MALCOMB PEGUES

Slicer cucumber variety trials were conducted at the Gulf Coast Substation (GCS) in Fairhope and North Alabama Horticulture Substation (NAHS) in Cullman (Tables 1 and 2). Selected varieties were direct-seeded on bare ground at a one-inch depth on April 10 at GCS and May 10 at NAHS. At both locations, plots consisted of a single 20-foot row. Within-row spacing was eight inches, which provided a stand of approximately 17,000 plants per acre.

At GCS, fertilization consisted of a preplant application (per acre) of a 10-10-10 fertilizer at a rate of 500 pounds and a sidedress application of ammonium nitrate ($\mathrm{NH_4NO_3}$) at a rate of 255 pounds. Pre-emergence herbicide was Curbit broadcast-applied on April 10 at a rate of four pints per acre. Ridomil/Bravo fungicide was applied at a rate of two pounds per acre on May 27, June 5, and June 12. Bravo 720 fungicide was also applied on June 18 at a rate of three pints per acre.

At NAHS, preplant herbicide was Curbit applied on May 10 at a rate of 4.5 pints per acre. Fertilization consisted of a preplant application of 150 pounds of N as NH₄NO₃ on May 2 and a sidedress application of 15 pounds of N as NH₄NO₃ on June 13. Insecticides used were Asana (at a rate of 9.6 ounces per acre) on June 3,

Table 1. Ratings of 1996 Slicer Cucumber Variety Trials								
Location	GCS	NAHS						
Weather	5	5						
Fertility	5	5						
Irrigation	4	4						
Pests	5	5						
Overall	4	5						

June 7, June 14, June 21, July 3, and July 12; and Dimethoate (at a rate of two pints per acre) on June 7. Fungicide used was Bravo-720 (at a rate of two pints per acre) on June 3, June 7, June 14, June 21, June 28, July 3, and July 12. Plants were over-head irrigated on June 24.

Cucumbers were harvested 12 times between May 24 and June 19 at GCS and 10 times between June 28 and Aug. 2 at NAHS. After each harvest, fruits were weighed and graded according to the *Cucumber Grader's Guide* (Circular ANR-771 from the Alabama Cooperative Extension Service). Early (Table 3) and total (Table 4) yields were determined. Earliness was evaluated by adding the marketable yields of the first four harvests.

S.Sc.CMV.PM.DM.ALS.A

Sc,CMV,PM,DM,ALS,A

Sc,PM,DM,CMV

94,96

95,96

95,96

Variety	Type ¹ Seed s		Days to harvest ²	Disease tolerance/resistance ³	Years
Dasher II	FI	Petoseed	58	Sc,CMV,PM,DM,A,ALS	94,95,96
General Lee	F1	Stokes	55	Sc,CMV,PM,DM	94,95,96
HMX 0431	F1	Harris Seeds	66	Sc,CMV,PM,DM,ALS	96
HMX 1433	F1	Harris Seeds	66	Sc,CMV,PM,DM,ALS	96
Indy	F1	Petoseed	NA	Sc, CMV, PM, ALS, A, ZYMV, PRV	96
Jazzer	F1	Stokes	48	Sc,CMV,PM,DM	96
Lightning	F1	Asgrow	57	Sc,CMV,PM,DM,ALS	94,95,96
Meteor		Asgrow	50	Sc,CMV,PM,DM,ALS,A	94,95,96
Prolific	F1	Sakata	50	Sc,PM,DM,ALS	94,96
Raider	F1	Harris Seeds	52	Sc,CMV,ALS	96
Slice King	F1	Sakata	50	Sc,PM,DM,ALS	96
Slice Max	F1	Sakata	50	PM	96
Speedway	F1	Petoseed	56	Sc,CMV,PM,DM,ALS,A	94,95,96
Thunder	F1	Asgrow	56	Sc,CMV,PM,DM,ALS	94,95,96

TABLE 2. SEED SOURCE, FRUIT CHARACTERISTICS, AND RELATIVE EARLINESS OF CUCUMBER VARIETIES

Turbo F1

Ultraslice Early F1

Zenith F1

65

56

Petoseed

Stokes

Ferry-Morse

^{&#}x27;Type: F1 = hybrid; OP = open-pollinated.

²NA = not available; from seed catalogues.

Disease: A = Anthracnose; ALS = Angular Leaf Spot; CMV = Cucumber Mosaic Virus; DM = Downy Mildew; PM = Powdery Mildew; Sc = Scab; S = Stemphylium; ZYMV = Zucchini Yellow Mosaic Virus; PRV = Papaya Ringspot Virus.


Variety	Early marketable wt.	Early fancy wt.	Early fancy no.	Early US#1 wt.	Early US#1 no.	Early US#2 wt.
	lb./a.	lb./a.	no./a.	lb./a.	no./a.	lb./a.
		G	ulf Coast Substati	on		7
azzer	12,625	7,356	20,396	5,198	18,254	877
	11,233	3,625	9,335	7.608	22,092	825
	10,496	4,635	14,700	5.732	21,186	464
	8,782	2,631	8,453	4,656	16,652	750
	7,032	2.282	5,860	3,708	12,161	491
	5,995	3,329	11,188	2,255	8,823	221
	y5,995	1,549	4,564	1,886	7,606	165
	5,134	1.645	4,071	1,819	6.057	241
	0.55	1,0 10	,,,,,	-,	,,,,,	
	33					
	4,163					
		North Ala	bama Horticulture	Substation	•	
	C 401	3,720	13.691	2,771	8.712	1.739
	6,491	4.012	13,068	1,629	5,912	1,739
	5,641	4,012	10,164	919	2,904	1,070
	5,140	,	,		3,734	718
	3,782	3,998	7,934	1,116	3,734 4,045	327
	3,684	1,344	8,401	2,340 985	2,956	930
	3,306	3,095	9,490		2,936 3,734	817
	3,289	2,912	10,735	1,105	3,734 3,734	753
	3,201	2,863	15,972	1,292	. ,	753 753
	2,740	2,072	12,031	1,359 904	5,186 2,904	573
	1,989	1,085	7,053		,	373 898
	1,951	3,034	9,957	434	1,711	450
	1,879	1,236	10,579	952	2,956	430 177
	943	513	5,601	429	1,452	437
	840	118	5,912	781	2,489	33
	y 803	319	4,978	484	1,400	33 429
	546	0	933	546	2,282	
	417	193	4,564	369	1,245	308
	0.44					
	90					
sd	3,511					

¹Combined productions of May 24, May 27, May 29, and May 31 at GCS; and June 26, June 28, July 1, July 3, and July 8 at NAHS. Differences in variety performance among locations are due to factors such as weather, soil type, or cultural practices. Results collected at one site should not be compared to results collected at another site.

Variety m	Total arketable wt. ²	Total fancy wt	Total fancy no.	Total US#1 wt.	Total US#1 no.	Total US#2 wt.	Total cull	Individual fruit wt.²
	lb./a.	lb./a.	no./a.	lb./a.	no./a.	lb./a.	lb./a.	lb.
			Gulf C	Coast Substatio	on			~
HMX 0431	54,991	23,307	54,437	30,970	95,509	4,919	1,704	0.38
Jazzer		23,047	50,816	24,523	71,860	4,493	1,760	0.40
FMX 5057		16,584	37,027	29,995	84,944	7,654	3,096	0.40
FMX 5056		15,575	35,881	21,285	66,456	5,020	1,370	0.38
Meteor	. 42,861	15,539	34,227	20,979	61,452	3,257	1,439	0.39
Jltraslice Early		10,589	24,484	12,905	38,700	2,112	605	0.38
General Lee		11.837	26,225	14,284	44,811	2,444	952	0.37
hunder		13,364	33,984	15,499	50,973	2,423	588	0.35
R ²	0.25	•		·	•			0.22
V								8
sd	. 17,349							0.04
		N	orth Alabama	Horticulture	Substation			
Speedway	38.645	28,260	54,451	10,385	29,093	9,912	6,649	0.44
Iltraslice Early		30,707	51,962	6,620	16,180	4,241	5,195	0.51
General Lee		28,693	58,963	8,347	25,670	7,790	5,226	0.42
ndy		26,526	51,495	8,726	22,092	7,412	6,561	0.46
HMX 0431		25,678	53,829	8,648	23,647	5,719	4,817	0.42
Thunder	,	25,549	51,495	8,589	23,336	7,262	3,953	0.44
Slice Max		23,206	43,561	8,857	19,291	7,754	4,583	0.50
HMX 1433		22,852	50,095	8,219	21,469	6,109	6,948	0.42
ζ94624		21,598	41,227	7.696	20,847	3,900	6,159	0.44
Slice King		21,991	40,138	6,883	16,180	4,954	6,399	0.48
Zenith FM		20,139	43,717	7,160	19,602	5,504	3,703	0.42
Prolific	25,245	18,818	37,182	6,427	15,869	4,467	4,316	0.45
Dasher II		19,055	36,405	5,615	15,713	5,238	2,634	0.44
Turbo		18,109	36,093	6,486	17,580	4,726	4,935	0.43
(94630		18,328	41,227	5,454	16,180	4,177	2,299	0.38
ightning		16,340	39,049	6,917	18,980	6,505	5,498	0.39
Meteor		13,814	28,315	4,899	14,313	2,915	2,551	0.42
₹²		•					•	0.43
CV	35							10
sd	14.935							0.06

'Harvest Dates were May 24, May 27, May 29, May 31, June 3, June 5, June 7, June 10, June 12, June 14, June 17, and June 19 at GCS: and June 26, June 28, July 1, July 3, July 10, July 12, July 15, July 18, July 22, July 24, and July 26 at NAHS. Differences in variety performance among locations are due to factors such as weather, soil type, or cultural practices. Results collected at one site should not be compared to results collected at another site.

2Marketable yield and individual fruit weight were determined as fancy + US#1 grades.



'Picasso' Performs Well During Summer Squash Variety Trial

ERIC SIMONNE, BRIAN GAMBLE, JOE KEMBLE, RANDALL RAWLS, AND LARRY WELLS

Yellow and zucchini squash variety trials were conducted at the Wiregrass Substation (WS) in Headland and Upper Coastal Plain Substation (UCPS) in Winfield (Table 1 and 2). At both locations, squash were direct seeded at a one-inch depth in single-row, five-foot-wide, and 20-foot-long plots. In-row spacing was 18 inches, which provided a stand of approximately 6,000 plants per acre. Yields were corrected for stand. Both trials were drip irrigated, and the beds were covered with black-plastic mulch. Planting date was April 26 at WS and May 23 at UCPS.

At WS, preplant fertilizer consisted of applications of broiler litter at a rate of two tons per acre, a 13-13-13 fertilizer at a rate of 500 pounds per acre on April 10. Gypsum (calcium sulfate) was applied over the row at a

Table 1. Ratings of 1996 Summer Squash Variety Trials							
WS	UCPS						
5 5 5 5	5 5 5 4						
	WS555						

rate of 500 pounds per acre on April 11. Soluble fertilizer was injected at a rate of six pounds of N per acre as potassium nitrate (KNO₃) on May 15, May 22, May 31, June 15, and June 19, and calcium nitrate [Ca(NO₃)₂] on June 5. Squash plants were sprayed with Bravo fungi-

Variety	Type	Seed source	Days to harvest ¹	Disease claims ²	Years evaluated
		Yellow Cr	ookneck		-
CS-43	F1	Sandoz Rogers	. NA	NA	95,96
Dixie	F1	Asgrow	41	N	94,95,96
Goldie	F1	Petoseed	43	Ν	94,95,96
Medallion	F1	A&C	52	/ N	96
Meigs4	F1	Asgrow	NA	NA	96
Pavo	F1	Asgrow	40	N	94,95,96
Prelude II5	F1	Asgrow	40	ZYMV, WMV, PM	95,96
Sundance		Petoseed	45	N	94,95,96
Supersett4	F1	Harris Seeds	50	N	94,96
•		Yellow Semi-	Crookneck		
Picasso	F1	Ferry-Morse	40	N	96
		Yellow Stra	aightneck		
Gold Rush	F1	Stokes	52	N	96
Lemondrop L		Asgrow	41	N	94,95,96
Monet		Ferry-Morse	48	N	96
PSX 391		Petoseed	NA /	NA	94,95,96
Sunbar	F1	Petoseed	43	N	94,96
		Zuccl	hini		
Condor	F1	Vilmorin	44	N	95,96
Embassy		Petoseed	49	PM,DM	94,95,96
Magda		Vilmorin	NA	N	96
Senator		Asgrow	41	N	94,95,96
Sensation	F1	Asgrow	40	N	96
Spineless Beauty		Sandoz Rogers	43	N	94,95,96
Super Select		Stokes	48	PM,DM	96
Taylor		Vilmorin	NA	NA	95,96
Tigress ⁵		Harris Seeds	47	ZYMV,WMV	95,96
Zucchini Elite		Harris Seeds	48	N	95,96

¹NA = not available; from seed catalogues.

²Disease Claims: PM = Powdery Mildew; DM = Downy Mildew; ZYMV = Zucchini Yellow Mosaic Virus; WMV = Watermelon Mosaic Virus. ³To be named 'Gentry.'

⁴Precocious variety.

⁵Transgenic variety.

cide (at a rate of three pints per acre) on May 31, June 6, June 10, June 17, and June 24; and Asana insecticide (at a rate of nine ounces per acre) on June 10.

At UCPS, beds were fumigated with 98% methyl bromide + 2% chloropicrin at a rate of 400 pounds per acre approximately two weeks before planting. Preplant fertilizer provided (per acre) 60 pounds of nitrogen (N) and of phosphorus (P), and 75 pounds of potassium (K₂O). Beginning May 25 and for nine weeks, weekly injections through the drip tubes provided six pounds of N per acre, alternatively from 20-20-20 and Ca(NO₃)₂. Alleys between the beds were sprayed with Roundup three weeks after emergence. No other chemical sprays were used.

Frequent harvests are needed for summer squash to remain "fairly young and fairly tender," which are necessary characteristics for squash to be graded as US#1. Hence, fruits were harvested four times between May 24 and June 3 at WS, and 15 times between June 24 and July 29 at UCPS. At harvest, fruits were graded as US#1, US#2, or cull according to the *United States Standards for Grades of Summer Squash* (U.S. Dept. Agr. G.P.O. 1987-180-916:40730 AMS). Marketable yield was calculated by adding the US#1 and US#2 yields. Earliness (Table 3) was evaluated by combining the yields of the first four harvests. Total production (Table 4) was also determined.

Variety	Type ²	Early marketable wt. ³	Early US#1 wt.	Early US#2 wt.	Early US#1 no.	Early US#2 no.
		lb./a.	lb./a.	lb./a.	no./a.	no./a.
		W	iregrass Substatio	on		
CS-4	CN	9.757	9.757	0	31,537	0
Picasso		9.734	9.734	0	23,341	0
Pavo		9,238	9.238	0	27,854	0
Dixie		9,159	9,159	0	27,834	. 0
		8,343	8,343	0	26,467	0
Supersett				0		0
Sundance		6,983	6,983	-	23,796	•
Goldie		6,460	6,460	0	19,650	0
Prelude II		6,325	6,325	0	19,572	0
Super Select		11,421	11,421	0	13,306	0
Zucchini Elite		9,757	9,757	0 .	13,693	0
Sensation		9,026	9,026	0	11,465	0
Magda	Z	8,407	8,407	0	10,781	0
Tigress	Z	8,380	8,380	0	13,326	0
Spineless Beauty	Z	7,070	7,070	0	8,470	0
Condor	Z	5,764	5,764	0	8,370	0
R ²		0.45	0.45			
CV		27	27			
lsd		2,944	2,944			
		Unner	Coastal Plain Sub	station		
Pavo	CN	7,522	3,473	4,049	12,987	11,519
Prelude II		5.143	2,227	2.916	11,350	11,350
Supersett		5,009	1,889	3,120	7.792	11,519
Medalion		4.499	2.180	2.864	10,992	8,131
Goldie		4,349	2,180	2,633	9,166	8,760
		3,882	2,269	1.613	8,357	9.148
Sundance		*	-,	1,613	6.431	4.213
Picasso		3,004	1,576	-,		, .
Dixie		2,704	1,490	1,214	5,766	5,433
Meigs		1,610	358	1,252	1,694	10,729
PSX 391		5,328	1,991	3,337	4,324	8,649
Lemondrop L	SN	2,130	917	1,213	2,777	2,182
Sunbar		1,913	928	1,294	3,920	5,082
Monet		6,468	3,372	3,096	11,011	7,623
Taylor	Z	4,249	2,784	1,953	5,100	5,322
Embassy	Z	3,514	2,265	1,815	2,915	2,531
Senator		2,002	0	2,002	. 0	2,541
Gold Rush	Z	1,394	523	1,045	1,307	1,742
R ²		0.51	0.45			
CV	• • • • • • • • • • • • • • • • • • • •	49	58			
lsd :			1,541			

¹Combined yields of May 24, May 27, May 31, and June 3 at WS; and June 24, June 26, June 28, and July 1 at UCPS. Differences in variety performance among locations are due to factors such as weather, soil type, or cultural practices. Results collected at one site should not be compared to results collected at another site.

 $^{{}^{2}}CN = yellow crookneck; SCN = semi-crookneck; and Z = zucchini.$

³Marketable yields were determined as US#1 + US#2 grades.

Variety	Type ²	Total marketable wt. ³	Total US#1 wt.	Total US#2 wt.	Total cull	Total US#1 no.	Total US#2 no.	Individual US#1 fruit wt.
		lb./a.	lb./a.	lb./a.	lb./a.	no./a.	no./a.	lb.
			W	iregrass Substa	ation			
CS-4	CN	43,316	40,981	2,335	1,359	128,415	2,439	0.32
Picasso	SCN	37,380	34,247	3,133	1,339	90,185	2,750	0.38
Supersett		37,371	35,224	2,147	878	108,186	2,317	0.32
Prelude II		34,066	30,095	3,971	1,305	100,411	4,680	0.30
Dixie		31,758	28,306	3,452	1,887	84,687	3,682	0.34
Pavo	CN	30,894	28,740	2,154	830	82,523	2,465	0.34
Sundance		29,404	28,041	1,363	1,148	96,737	1,674	0.29
Goldie		26,946	24,936	2,010	1,717	74.875	2,485	0.33
Sensation		51,373	43,689	7.684	805	47,568	3,903	0.92
Super Select		46,747	41,358	5,389	857	43,021	2,439	0.96
Zucchini Elite		44,553	38,662	5,891	921	44,530	2,416	0.88
Magda		42,101	36,612	5,489	523	39,531	1,960	0.93
Tigress		40,475	37,765	3,614	926	50,029	1,958	0.76
Spineless Beauty		37,155	32,547	4,608	271	37,946	2,191	0.86
Condor		33,852	29,428	4,424	1,889	35,634	1,794	0.83
R ²			0.54	.,	-,	,	.,,,,	****
CV			20					
lsd			8,800					
				Coastal Plain S	Substation			
Davis	CNI	22,052	9,476	12,576	19,822	37,155	41,672	0.25
Pavo		18,291	6,373	12,376	19,822	27,720	33,264	0.23
Picasso					,			
Prelude II		17,972	7,198	10,774	21,097	34,431	35,828	0.21
Meigs		17,151	5,788	11,363	14,279	29,701	41,559	0.20
Medalion		16,568	6,717	9,852	16,820	33,315	34,106	0.21
Sundance		16,133	7,195	8,938	19,012	32,073	38,397	0.23
Supersett		15,891	6,373	9,518	20,248	29,476	32,525	0.21
Goldie		14,210	5,082	9,128	23,040	21,732	29,272	0.23
Dixie		14,092	5,886	8,206	17,470	26,279	27,942	0.22
PSX 391		15,923	5,852	10,071	28,638	14,858	23,396	0.39
Lemondrop L		13,051	3,481	9,570	17,040	12,197	24,840	0.28
Sunbar		11,965	4,352	7,613	13,462	17,860	23,087	0.24
Monet		19,836	9,253	10,583	15,573	38.369	31,635	0.24
Taylor		15,046	5,411	9,635	22,987	10,755	15,967	0.50
Embassy		12,906	4,138	8,768	26,047	5,638	11,161	0.79
Senator		6,422	2,044	4,378	18,915	3,430	6,883	0.61
Gold Rush		5,222	1,220	4,612	12,032	2,831	7,950	0.45
R ²			0.46					
CV			44					
lsd		5,727	3,375					

¹At WS, plots were harvested on May 24, May 27, May 31, and June 3. At UCPS, harvest dates were June 24, June 26, June 28, July 1, July 3, July 8, July 10, July 12, July 15, July 17, July 19, July 22, July 24, July 26, and July 29. Differences in variety performance among locations are due to factors such as weather, soil type, or cultural practices. Results collected at one site should not be compared to results collected at another site.

³Marketable yields were determined as US#1 + US#2 grades.

²CN = yellow crookneck; SCN = yellow semi-crookneck; Z = zucchini.



Several Sweet Corn Varieties Show Good Yield and Quality

ERIC SIMONNE, BOBBY BOOZER, EMMETT CARDEN, ARNOLD CAYLOR,
KAREN DANE, BRIAN GAMBLE, JOE KEMBLE, RONNIE MCDANIEL, MALCOMB PEGUES,
JIM PITTS, RANDALL RAWLS, AMY SIMONNE, AND LARRY WELLS

Sugary (su), sugar-enhanced (se) and supersweet (sh_2) sweet corn varieties were evaluated at the Gulf Coast Substation (GCS) in Fairhope, Wiregrass Substation (WS) in Headland, Chilton Area Horticulture Substation (CAHS) in Clanton, Upper Coastal Plain Substation (UCPS) in Winfield, and North Alabama Horticulture Substation (NAHS) in Cullman (Tables 1 and 2).

At all locations, cultural practices for su, se, and sh_2 types were similar. However, within each location, sh_2 varieties were separated by 300 feet from other field and sweet corn plantings, because cross pollination alters grain characteristics, including sweetness. At all locations, two-row plots 20 feet long and five feet wide were established. Within-row spacing was eight to 10 inches, creating a stand of approximately 26,000 plants per acre. Yields were corrected for stand.

At GCS, preplant herbicide was Dual 8E applied on April 4 at a rate of one quart per acre. Planting date was April 4. Fertilization consisted of a preplant application of a 10-10-10 fertilizer at a rate of 400 pounds per acre and a sidedress of ammonium nitrate (NH₄NO₃) at a rate of 360 pounds per acre on May 7. Plots were over-head irrigated as needed to provide approximately 1.5 inches water per week.

Insect control was provided by applications of Lannate LV (at a rate of 24 ounces per acre) on May 29, June 3, June 11, and June 14; Ambush (at a rate of 10 ounces per acre) on May 30 and June 5; Asana XL (at a rate of eight ounces per acre) on May 31 and June 12; Lorsban (at a rate of one pint per acre) on May 27, June 4, and June 13; and Larvin (at a rate of 25 ounces per acre) on May 28.

At WS, preplant fertilization consisted of an application (per acre) of a 13-13-13 granular fertilizer broadcast applied at a rate of 250 pounds and of a 16-16-0 liquid fertilizer (11 pounds per gallon) at a rate of 15 gallons. Planting date was April 23. Plots were sidedressed with 60 pounds of NH₄NO₃ per acre on May 23. Lannate LV insecticide was applied at a rate of one quart per acre on May 27. The test was over-head irrigated with 1.25 inches of water on May 13, May 30, May 25, June 5, June 13, June 19, June 28, and July 3.

Table 1. Ratings of 1996 Sweet Corn Variety Trials									
Location	GCS	WS	CAHS	UCPS	NAHS				
Weather Fertility Irrigation Pests Overall	5 5 5	5 5 5 5 5	5 5 5 5 5	5 5 5 5 5	5 5 5 5 5				

At CAHS, planting date was May 6. Bicep herbicide was applied preplant at a rate of three quarts per acre. Fertilization consisted of a preplant application (per acre) of 75 pounds of nitrogen (N), phosphorus (P_2O_5), and potassium (K_2O) on May 3 and a sidedress application of 60 pounds of N on May 29 and June 10 for the *sh2* test, and May 31 and June 10 for the *sw/se* test. No spray was used. Overhead irrigation was used to supplement rainfall and provide a total of approximately one inch per week.

At UCPS, preplant fertilization provided (per acre) 60 pounds of N and of P_2O_5 , and 75 pounds of K_2O . Preplant herbicide was Aatrex 4L at a rate of one quart per acre. Planting date was May 15. Approximately three weeks later, plants were sidedressed with 120 pounds of N per acre. The test was irrigated throughout the growing season. No spray was used.

At NAHS, planting date was May 10 for the *su/se* test and May 8 for the *sh2* test. Fertilization consisted of a preplant application (per acre) of 120 pounds of N and a sidedressed application of 50 pounds of N on June 4, both as NH₄NO₃.

Weed control was provided by a preplant application of Aatrex at a rate of two pints per acre on May 14 and 48 ounces per acre on June 14. Insect control was provided by applications of Asana at a rate of 9.6 ounces per acre on June 3 and 21; Lannate LV (at a rate of two pints per acre) on June 26, June 28, July 3, July 12 (sh2 test only), July 19 (sh2), July 24 (sh2), and Aug. 9 (sh2); and Larvin (sh2 test only, at a rate of 45 ounces per acre) on July 12, July 19, July 24, and Aug. 9. Overhead irrigation was applied on June 17 and 21.

Su/se varieties were harvested on June 13, June 15, and June 20 at GCS; on June 11 and 18 at CAHS; on July 22 at UCPS; and on July 10 and 15 at NAHS. Sh_2 varieties were harvested on June 15 and 20 at GCS; on June 28 and July 1 at WS; on June 18 at CAHS; and on

July 18 at NAHS. After harvest, ears were graded following the *Sweet Corn Grader's Guide* (Circular ANR-679 of the Alabama Cooperative Extension Service). Yield (Table 3) and ear characteristics (Table 4) were determined.

Table 2. Seed Source, Type, Color, and Earling	ESS
OF SELECTED BI-COLOR AND WHITE SWEET CORN VAR	IETIES

Variety	Seed source	Color	Type	Days to harvest	Disease resistance/tolerance ¹	Years evaluated
A-Maizingly Sweet	Ferry-Morse	Bi-color	sh2	82	CR	96
Dazzle		Bi-color	sh2	83	NCLB,SBW	95,96
Diabolo		Bi-color	sh2	78	SBW	96
Festival		Bi-color	sh2	75	NCLB	94,95,96
Geronimo	Stokes	Bi-color	se	63	N	95,96
Sir Galahad		Bi-color	se	85	N	95,96
SS 8102		Bi-color	sh2	81	NCLB,SCLB,SBW	94,96
Sweet Rhythm		Bi-color	sh2	73	CS,SBW	96
Blizzard		White	sh2	83	N	96
Fantasia		White	se	82	CR,CS	95,96
Frontier		White	sh2	83	NCLB,CR,SBW	95,96
Pegasus		White	sh2	90	NCLB,SCLB	96
Quick Silver		White	su	75	SBW	96
Rising Star		White	se	79	SBW	96
Silver Dollar		White	sh2	76	MDMV,SBW,NCLB,CS	96
Silver Queen	SeedWay	White	su	92	NCLB,SCLB,SBW	94,95,96
Silverado		White	se	80	CS,SBW	94,95,96
Snow Belle	Asgrow	White	se	85	CR,SCLB	95,96
Snow White		White	sh2	81	MDMV	94,95,96
SS 7211		White	sh2	72	NA	96
SS 8101	A&C	White	sh2	81	NA	96
Starshine		White	se	71	NA	95,96
Sweet Ice		White	sh2	74	SBW,CS	96
Sweet Magic	Harris Seeds	White	sh2	74	CS,SBW	96
Treasure		White	sh2	83	NCLB,SCLB,CR,SBW	95,96
Challenger		Yellow	sh2	78	NCLB,SBW,SCLB,CS	94,95,96
Forever ²		Yellow	sh2	84	NCLB,SCLB,CR,SBW,A	96
Legend	•	Yellow	se	73	MDMV,NCLB,CS,SBW	95,96
Maxim		Yellow	sh2	. 81	MDMV,SCLB,SBW	95,96
Merit		Yellow	su	78	CS,SBW,SCLB,NCLB,MDMV	96
Merlin		Yellow	se	84	SBW,CR,CS,NCLB	95,96
Punchline		Yellow	sh2	74	NCLS,SBW,A,SCLB	94,95,96
Seneca Horizon		Yellow	su	64	CR,SBW	96
SS 7210		Yellow	sh2	72	SCLB	94,96
SS 7620		Yellow	sh2	76	NCLB,SBW,A	96
SS 7710		Yellow	sh2	77	NCLB,SBW,A	95,96
Sugar Ace		Yellow	se	79	CR,CS,SBW	94,95,96
Sweet Desire		Yellow	sh2	69	N	94,96
Sweet Ear		Yellow	sh2	75	NA	96
Victor	•	Yellow	sh2	80	NCLB,CS	96

¹Disease: CR = Corn Rust; CS = Corn Smut; MDMV = Maize Dwarf Mosaic Virus; NCLB = Northern Corn Leaf Blight; SBW = Stewart's Bacterial Wilt; SCLB = Southern Corn Leaf Blight; A = Anthracnose; NA = not available; N = none.

²Formerly XPH 3024.


				Victimize Viction 5					
Variety ²	Yield	Ear no.	Ear set ht.	Variety ²	Yield	Ear no.	Ear set ht		
	lb./a.	no./a.	in.		lb./a.	no./a.	in.		
	ulf Coast Substat			1	a Horticulture Substa		ied)		
FMX 413 (W, sh2)		26,417	19	Starshine (W, se)		24,301	17		
Treasure (W, sh2)		29,374	24	Silverado (W, se)		28,662	17		
Silver Queen (W, su)		26,551	24	Forever (Y, sh2)		38,476	25		
Pegasus (W, sh2)		29,575	28	Sweet Desire (Y, sh2)		32,755	16		
Blizzard (W, sh2)		27,724	24	Sweetear (Y, sh2)		30,946	17		
Snow White (W, sh2)		27,148	23	SS 7620 (Y, sh2)		35,897	22		
Fantasia (W, se)		27,381	17	Challenger (Y, sh2)		30,469	19		
SS 8101 (W, sh2)		25,907	20	SS 7710 (Y, sh2)		35,540	25		
Silverado (W, se)		25,489	16	Merit (Y, su)		26,933	29		
Snow Belle (W, se)		28,503	16	Punchline (Y, sh2)		31,631	21		
Starshine (W, se)		24,760	12	R ²		0.37	0.74		
SS 7211 (W, sh2)		21,398	18	CV		27	16		
Maxim (Y, sh2)		35,545	21	lsd		12,654	5		
Sugar Ace (Y, se)		30,846	20		per Coastal Plain Sul	bstation			
Merlin (Y, se)		29,644	20	Sweet Rythm (B, sh2)		25,303	10		
SS 7620 (Y, sh2)		27,165	20	SS 8102 (B, sh2)		23,121	16		
SS 7610 (Y, sh2)		25.056	20	Sir Galahad (B, se)		23,296	19		
Sweet Desire (Y, sh2)		24,442	13	Festival (B, sh2)		23,470	13		
Punchline (Y, sh2)		25,028	18	Geronimo (B, se)	7,285	19,021	10		
Legend (Y, se)		24,522	9	A-Maizingly Sweet (B	, sh2) 6,465	15,705	16		
Seneca Horizon (Y, su)		26,136	11	Dazzle (B, sh2)		19,108	19		
Challenger (Y, sh2)		25,073	17	Diabolo (B, sh2)		14,309	12		
R ²		0.67	0.88	Quick Silver (W, su)	13,690	35,685	12		
CV	•••••	8	11	Silverado (W, se)	10,917	33,330	15		
lsd	2,256	3,206	3	Frontier (W, sh2)		27,135	14		
1	Viregrass Substati	ion		SS 7211 (W, sh2)	7,826	20,678	12		
Sir Galahad (B, se)	10,521	18,494	10	Blizzard (W, sh2)	7,783	21,638	19		
SS 8102 (B, sh2)		15.876	13	Fantasia (W, se)		21,638	17		
Geronimo (B, se)		18,153	10	Silver Queen (W, su).		15,531	14		
Dazzle (B, sh2)		13,852	13	Snow Belle (W, se)		20,853	14		
A-Maizingly Sweet (B, sh		14,611	12	Seneca Horizon (Y, su		23,645	8		
Diabolo (B, sh2)		13,304	9	Victor (Y, sh2)		22,685	18		
Festival (B, sh2)		10,957	11	SS 7710 (Y, sh2)		24,517	16		
Sweet Rithm (B, sh2)		1,295	8	Punchline (Y, sh2)		19,311	15		
Quick Silver (W, su)		18,664	9	Challenger (Y, sh2)		21,115	14		
Pegasus (W, sh2)		16,432	11	Sweet Ear (Y, sh2)		17,188	13		
Treasure (W, sh2)		14,408	11	Sweet Dai (1, sh2) Sweet Desire (Y, sh2)		12,913	9		
Fantasia (W, se)		14,266	9	Merit (Y, su)		7,678	13		
Snow Belle (W, se)		15,839	11	R ²		0.59	0.61		
Blizzard (W, sh2)		13,505	13	CV		27	20		
Silverado (W, se)		14,918	11	lsd		7,933	4		
Silver Queen (W, su)		11,657	14				7		
		11,694	11		Alabama Horticultur				
Starshine (W, se)		10,625	11	Snow Belle (W, se)	•	39,524	11		
Frontier (W, sh2)		10,623	11	Quick Silver (W, su)		42,055	10		
Sweet Ice (W. sh2)		20,217	11	Fantasia (W, se)		44,847			
Merlin (Y, se)		18,714	11	SS 7211 (W, sh2)		27.222	17		
Maxim (Y, sh2) Victor (Y, sh2)	10,324	18,714		Frontier (W, sh2)		23,383	18		
		13,900	12	Silver Dollar (W, sh2)		19,457	15		
Merit (Y, su)		13,900	6 12	Sweet Magic (W, sh2)		21,813	13		
Punchline (Y, sh2)		13,000	14	Snow White (W, sh2).		19,108	23		
R ²				Silverado (W, se)		23,121	24		
CV		0.59 27	0.71	SS 8101 (W, sh2)		16,839	17		
		5,398	13 2	Silver Queen (W, su).		31,585	16		
lsd			2	Blizzard (W. sh2)		12,651	20		
	Area Horticulture			Treasure (W, sh2)		11,168	20		
Geronimo (B, se)		22,991	14	Pegasus (W, sh2)		6,718	18		
Treasure (W, sh2)		41,115	20	Sugar Ace (Y, se)		32,457	16		
Blizzard (W, sh2)		36,378	23	Seneca Horizon (Y, su		22,685			
Sweet Ice (W, sh2)		37,265	18	Merlin (Y, se)		19,544	7		
Frontier (W, sh2)		36,250	23	Forever (Y, sh2)		17,712	25		
Snow White (W, sh2)		34,119	20	Legend (Y, se)		23,034			
SS 8101 (W, sh2)		36,646	23	Punchline (Y, sh2)		17,712	19		
Pegasus (W, sh2)		37,973	29	Maxim (Y, sh2)		13,349	19		
FMX 413 (W, sh2)	14,065	29,648	20	Sweetear (Y, sh2)	6,979	8,812	15		
Rizing Star (W, se)	13,066	31,229	21	Challenger (Y, sh2)		11,081	16		
Sweet Magic (W, sh2)	12,164	33,554	9	Sweet Desire (Y, sh2)		7,940	9		
Snow Belle (W, se)		26,980	19	R ²		0.70	0.48		
Fantasia (W, se)		27,522	21	CV		36	32		
Quick Silver (W, su)		30,120	16	lsd		10,845	8		

¹Differences in variety performance among locations are due to factors such as weather, soil type, or cultural practices. Results collected at one site should not be compared to results collected at another site.

²Note that corn varieties are sorted by color and by yield at each location. W = white, Y = yellow, and B = bi-color. sh2 = supersweet, se = sugar-enhanced, and su = sugary.

Variety ²	Quality rating ³	Tip cover rating ⁴	Ear fill rating ⁴	Eye appeal rating ⁴	Ear length	Ear diam.	Cob diam.	Variety ²	Quality rating ³	Tip cover rating ⁴	Ear fill rating4	Eye appeal rating ⁴	Ear length	Ear diam.	Col dian
					in.	in.	in.						in.	in.	in.
	Gulf	Coast S		ion				Chilton A	rea Hortic	ulture	Substa	ation (c	ontinu	ed)	
Silverado (W, se)		5.00	5.00	5.00	7.9	1.6	0.7	Sweet Magic (W, sh2)		1.50	3.50	4.0			
antasia (W, se)		5.00	5.00	4.95	7.8	1.6	0.7	Quick Silver (W, su)		2.75	3.75	2.5			
Snow Belle (W, se)		5.00	4.85	4.85	7.3	1.5	0.6	SS 7620 (Y, sh2)		4.25	4.00	5.0			
Pegasus (W, sh2)		5.00	4.80	4.85	7.6	1.8	0.6	Forever (Y, sh2)		3.75	3.75	5.0	-		
SS 7211 (W, sh2)		5.00	4.80	4.80	7.2	1.7	0.7	SS 7710 (Y, sh2)		4.25	3.75	5.0	-		
S 8101 (W, sh2)		4.75	4.65 4.50	4.65 4.45	7.8 6.6	1.8 1.7	0.7 0.8	Challenger (Y, sh2)		3.25	4.25	5.0			-
Starshine (W, se) Silver Queen (W, su)		5.00 4.95	4.35	4.45	7.7	1.7	0.8	Punchline (Y, sh2)		3.25	4.25	4.0			-
FMX 413 (W, sh2)		4.65	4.35	4.60	7.7	1.8	0.7	Merit (Y, su) Sweet Desire (Y, sh2)		3.75 3.25	3.25 3.25	5.0 3.0			
Snow White (W, sh2)		4.30	4.35	4.55	8.1	1.7	0.7	Sweetear (Y, sh2)		2.75	3.75	3.0			
Treasure (W, sh2)		3.60	4.80	4.80	7.7	1.8	0.6	R ²		0.63	0.63	0.91			_
Blizzard (W, sh2)		3.95	4.45	4.50	7.5	1.9	0.6	CV		20	15	11			
Sugar Ace (Y, se)		5.00	5.00	5.00	7.3	1.6	0.8	lsd		0.88	0.79	1.5			
Challenger (Y, sh2)		5.00	5.00	5.00	7.5	1.7	0.7	1	Jpper Coa				,		
egend (Y, se)		5.00	5.00	4.75	7.2	1.7	0.8	Sir Galahad (B, se)		3.25	4.00	3.75	' 		
SS 7620 (Y, sh2)		5.00	4.85	4.90	7.4	1.7	0.7	Geronimo (B, se)		3.75	3.50	2.75	-		
Merlin (Y, se)		4.90	4.80	4.90	8.3	1.7	0.7	SS 8102 (B, sh2)		2.50	2.50	3.00			
SS 7210 (Y, sh2)		5.00	4.85	4.75	7.6	1.8	0.8	Sweet Rythm (B, sh2)		2.25	2.75	2.75			_
Maxim (Y, sh2)		4.85	4.85	4.85	6.7	1.8	0.7	Festival (B, sh2)		2.50	2.50	2.50			_
Punchline (Y, sh2)		4.75	4.85	4.95	7.2	1.7	0.7	A-Maizingly	•						
Sweet Desire (Y, sh2)		4.60	4.60	4.70	8.1	1.8	0.7	Sweet (B, sh2)	7.00	2.25	2.25	2.50			_
Seneca Horizon (Y, su)		4.00	4.50	4.35	6.7	1.7	0.8	Dazzle (B, sh2)	7.00	2.25	2.50	2.25			_
ξ²		0.63	0.18	0.15	0.57			Diabolo (B, sh2)	6.75	2.25	2.00	2.50			_
CV		6	10	10	5			Snow Belle (W, se)	10.25	3.75	3.50	3.00			
sd		0.20	0.30	0.3	0.6			Quick Silver (W, su)	10.00	3.75	3.00	3.25			-
		grass Si						Fantasia (W, se)	9.75	3.25	3.25	3.25			-
SS 8102 (B, sh2)		3.90	3.50	3.45	7.1	1.4	0.7	Silverado (W, se)	9.75	3.50	3.25	3.00			
Geronimo (B, se)		3.65	2.60	2.50	6.2	1.5	0.8	Silver Queen (W, su)		3.25	3.25	2.75			
Diabolo (B. sh2)		2.80	2.80	2.90	7.0	1.5	0.8	SS 7211 (W, sh2)		2.50	2.75	2.75			
Festival (B, sh2)		2.55	2.80	3.15	7.3	1.6	0.8	Blizzard (W, sh2)		2.50	2.50	2.75			-
Sir Galahad (B, se)		2.10	2.80	2.75	7.4	1.7	0.9	Frontier (W, sh2)		2.25	2.25	2.50			-
Sweet Rythm (B, sh2)		3.00	3.00 2.30	1.38 2.50	6.2 7.3	1.6	0.9 1.0	Seneca Horizon (Y, su)		3.50	3.25	2.25			
Dazzle (B, sh2)	1.23	2.45	2.30	2.30	1.3	1.6	1.0	Merit (Y, su)		3.00	2.67	3.00			
A-Maizingly Sweet (B, sh2)	7.20	2.45	2.35	2.40	7.3	1.5	0.8	Challenger (Y, sh2)		2.75 2.50	2.75 2.75	2.50			
Silverado (W, se)		4.00	3.25	3.15	7.1	1.5	0.8	Sweet Ear (Y, sh2) Punchline (Y, sh2)		2.67	2.73	2.75 2.33	 		
Silver Queen (W, su)		4.00	3.05	2.90	7.9	1.2	0.6	Sweet Desire (Y, sh2)		2.40	2.60	2.40			
Quick Silver (W, su)		3.70	3.30	2.75	6.1	1.3	0.7	SS 7710 (Y, sh2)		2.50	2.25	2.25			
Frontier (W, sh2)		3.55	3.10	2.80	7.1	1.6	0.7	Victor (Y, sh2)		2.00	2.50	2.50			
Pegasus (W, sh2)		3.15	3.10	3.05	7.3	1.6	0.7	R ²		0.45	0.40	0.27			
Freasure (W, sh2)		3.40	3.15	2.75	7.6	1.7	0.8	CV		25	23	24			
Blizzard (W, sh2)		3.10	3.15	2.80	7.2	1.6	0.8	lsd		0.98	0.94	0.93			
Snow Belle (W, se)		3.40	2.95	2.35	6.9	1.5	0.8		h Alabama				ation		
Fantasia (W, se)		2.00	2.75	1.80	7.0	1.4	0.8	Fantasia (W, se)		3.95	3.60	3.88			
Sweet Ice (W, sh2)		1.65	2.40	2.45	6.5	1.5	0.8	SS 8101 (W, sh2)		3.43	3.70	3.88			
Starshine (W, se)		1.85	2.10	2.20	6.1	1.6	0.9	SS 7211 (W, sh2)		3.18	3.65	3.98			
Maxim (Y, sh2)		3.45	3.55	3.40	6.8	1.3	0.6	Sweet Magic (W, sh2)		3.10	3.63	3.95			-
Punchline (Y, sh2)	10.05	3.50	3.30	3.25	5.9	1.4	0.7	Snow Belle (W, se)		3.48	3.08	3.70			_
Challenger (Y, sh2)		2.85	3.40	3.40	7.1	1.6	0.8	Peagasus (W, sh2)		3.03	3.23	3.53			_
Victor (Y, sh2)		2.30	3.50	3.30	7.0	1.5	0.7	Blizzard (W, sh2)		2.25	3.55	3.95			-
Merit (Y, su)		3.53	2.29	2.29	6.9	1.4	0.8	Silver Queen (W, su) .		3.23	2.53	3.55			-
Merlin (Y, se)		2.65	2.40	2.40	8.1	1.5	0.7	Silverado (W, su)		2.63	3.05	3.60			-
₹²		0.53	0.27	0.23	0.47			Silver Dollar (W, sh2)		2.05	3.43	3.75			-
CV		34	34	37	8			Treasure (W, sh2)		1.88	3.20	3.90			-
sd		0.4	0.5	0.5	0.4			Quick Silver (W, su)	7.78	2.85	2.48	2.45			
	lton Area				tion			Snow White (W, sh2)	7.30	2.30	2.50	2.50			-
Geronimo (B, se)		2.00	3.75	5.0				Frontier (W, sh2)		1.65	2.20	2.33			-
SS 8101 (W. sh2)		3.75	4.25	5.0				Maxim (Y, sh2)		4.00	4.00	3.88			•
Silver Queen (W, su)		4.00	5.00	5.0				Sugar Ace (Y, se)		3.78	3.83	3.80			•
Blizzard (W, sh2)		4.00	4.25	5.0				Punchline (Y, sh2)		3.85	3.45	4.00			
Fantasia (W, se)		3.75	3.75	4.0				Sweetear (Y, sh2)		3.73	3.70	3.70			
FMX 413 (W, sh2)		2.75	4.50	5.0	` 			Challenger (Y, sh2)		4.00	3.13	3.98			•
Snow White (W, sh2).		3.25	3.75	5.0				Legend (Y, se)		3.78	3.45	3.35			•
Treasure (W, sh2)		3.25	4.00	5.0				Seneca Horizon (Y, su		3.58	3.00	3.38	-		
Rizing Star (W, se)		3.75	3.75	4.5				Sweet Desire (Y, sh2)		3.43	3.33	3.15	••		
Starshine (W, se)		3.00	4.50	4.5				Forever (Y, sh2)		2.90	3.40	3.48			
Frontier (W. sh2)		3.00	4.25	3.0				Merlin (Y, se)		2.18	2.95	3.35	-		
Pegasus (W, sh2)		3.25	4.50	4.0				R ²		0.67	0.69	0.76			
Silverado (W. se) Snow Belle (W. se)		3.50	3.75	3.5		-		CV		31	20	21			
	10.0	2.75	3.25	4.0				lsd	11.75	0.81	0.49	0.43			

**Policy Policy Policy



Yellow-Fleshed 'Mountain Gold' Shows Good Yield Potential and Fruit Characteristics

ERIC SIMONNE, ARNOLD CAYLOR, BRIAN GAMBLE, JOE KEMBLE, MARVIN RUF, AND LARRY WELLS

Tomato variety trials were conducted at the Wiregrass Substation (WS) in Headland, North Alabama Horticulture Substation (NAHS) in Cullman, and Sand Mountain Substation (SMS) in Crossville (Tables 1 and 2).

Five-week-old tomatoes were transplanted on May 8 at WS, on May 16 at NAHS, and on May 8 at SMS onto three-foot-wide, trickle-irrigated beds covered with plastic. Plastic color was black at WS, white at NAHS, and silver at SMS. At all locations, plots were 12 feet long and four feet wide. Within-row spacing was 18 inches, which created an approximate stand of 5,800 plants per acre. Plants were staked and tied.

At WS, gypsum (calcium sulfate) was applied on April 11 at a rate of 500 pounds per acre. Preplant fertilizers (per acre) were 13-13-13 applied on April 10 at a

Table 1. Ratings of 1996 Tomato Variety Trials								
Location	WS ¹	NAHS	SMS					
Weather	5	5	5					
Fertility	5	4	5					
Irrigation	5	5	5					
Pests	3	4	4					
Overall		4	4					

¹At WS, the Tomato Spotted Wilt virus was detected by ELISA technique on some plants

rate of 500 pounds, along with broiler litter at a rate of two tons. Beds were fumigated on April 3 with 250 pounds per acre of methyl bromide. Fertilizer was injected weekly through the drip lines at a rate of six pounds

Variety	Type ²	Seed source	Plant habit²	Fruit color	Days to harvest ³	Disease claims⁴	Years evaluated
Acclaim	F1, FM	Sakata	Det	Red	73	V,F,N,TbMV,ASC,St	95,96
Celebrity	F1, FM	Petoseed	Det	Red	72	V,F,N,TbMV,ASC,St	94,95,96
Colonial	F1, FM	Petoseed	Det	Red	76	V,F,ASC,St	94,96
Daybreak	F1, FM	Petoseed	Det	Red	68	V,F,ASC,St	94,95,96
FMX 174	F1, FM	Ferry-Morse	Det	Red	NA -	NA	96
HMX 4700	F1, FM	Harris Seeds	Det	Red	NA	NA	96
Medina	F1, FM	Vilmorin	Det	Red	NA	NA	95,96
Merced	F1, FM	Sandoz Rogers	Det	Red	69	V,F,TbMV	94,95,96
Mt. Belle	F1, CH	SeedWay	Det	Red	65	V,F	96
At. Delight	F1, FM	Petoseed	Det	Red	70	V,F,ASC,St	94,95,96
Mt. Fresh	F1, FM	Ferry-Morse	Det	Red	75	V,F	96
Mt. Gold	OP, FM	Stokes	Det	Golden	70	V,F	96
Mt. Pride	F1, FM	Stokes	Det	Red	77	V,F,ASC,St	96
Mt. Spring	F1, FM	Sandoz Rogers	Det	Red	69	V,F	94,95,96
Orange Queen		Stokes	Det	Orange	65	NA	96
Pilgrim	F1, FM	SeedWay	Det	Red	68	V,F,ASC,St	96
PS 804393		Petoseed	Det	Red	NA	NA	96
Spitfire	F1, FM	Ferry-Morse	Det	Red	68	V,F,ASC,St	96
Sunbeam	F1, FM	Asgrow	Det	Red	75	V,F	94,95,96
Sunbelt	F1, FM	Petoseed	Det	Red	72	V,F,N,ASC,St	96
Sunpride	F1, FM	Asgrow	Det	Red	80	V,F,ASC,St	94,95,96
Supersonic		Harris Seeds	Indet	Red	79	V,F	95,96
Jltramagnum	F1, FM	Stokes	Det	Red	68	V,F,TbMV	94,95,96
Ultra Sweet		Stokes	Det	Red	62	V,F,TbMV	95,96
HMX 2867		Harris Seeds	Det	Red	NA	V,F,N	96
Macero II	,	Harris Seeds	Det	Red	76	V,F	95,96
01 .00	EL DO	T 1/	ъ.	D 1	7.4	VEN	0.6

^{&#}x27;Type: F1 = hybrid; OP = open pollinated; FM = fresh market; RO = Roma (elongated fruits); CH = cherry (small, round fruits).

²Plant habit: Det = determinate; Indet = indeterminate. ³NA = not available; from seed catalogues.

Disease (Resistance/Tolerance): F = Fusarium Wilt; V = Verticillium Wilt; ASC = Alternaria Stem Canker; ST = Stemphylium (gray leaf spot); N = Root-knot Nematodes; TbMV = Tobacco Mosaic Virus; NA = not available.

of nitrogen (N) per acre, from potassium nitrate (KNO₃) on May 15, May 22, May 31, June 12, June 19, and June 26 and from calcium nitrate [Ca(NO₃)₂] on June 5. A total of 42 pounds of N per acre was injected throughout the growing season.

Insect control was provided by applications of Asana (at a rate of 9.6 ounces per acre) on June 10 and July 8. Bravo fungicide was applied at a rate of three pints per acre on May 31, June 6, June 17, June 24, July 1, July 8, and July 15.

At NAHS, beds were fumigated with 98% methyl bromide + 2% chloropicrin at a rate of 200 pounds per acre on April 27. Soil test results reported high and very high levels of P and K. Preplant fertilization consisted of an application of 120 pounds of N as NH₄NO₃. Weed control between the beds was provided by an application of Gramoxone (at a rate of three pints per acre) and Sencor DF (at a rate of 12 ounces per acre) on June 25.

Insecticide used was Asana XL (at a rate of 9.6 ounces per acre) on June 3, June 7, June 21, June 28,

Variety n	Early narketable wt.	Early jumbo wt.	Early jumbo no.	Early extra-large wt.	Early extra-large no.	Early large wt.	Early large no.	Early medium wt.	Early med. no.
	lb./a.	lb./a.	no./a.	lb./a.	no./a.	lb./a.	no./a.	lb./a.	no./a.
				Viregrass Sub					
Sunbeam		2,142	2,541	3,249	5,990	2,777	5,264	1,234	1,997
Spitfire		726	908	2,124	4,175	5,173	10,709	4,011	9.983
Pilgrim		0	0	2,493	2,904	3,727	7,502	5,469	10,648
Ultrasweet		0	0	2,577	3,993	1,597	2,723	1,761	3,630
Sunbelt		508	726	835	1,452	1,488	2,541	1,839	3,630
Ultramagnum		1,924	2,360	1,307	2,178	363	726	454	1,089
Merced		1,065	1,210	1,089	1,694	1,234	2,178	1,053	2,541
Sunpride		944	1,089	1,307	2.178	1,234	2,662	1,343	3,267
Daybreak		1,452	1,452	1,113	1,936	629	1,452	635	1,089
Supersonic		1,162	1,452	472	726	327	1,452	774	1,694
Acclaim		0	0	726	1,452	327	726	762	1,634
Celebrity		581	726	0	0	399	726	1,343	726
Mt. Delight		0	0	0	0	0	0	1,035	1,694
R ²		0.28							
CV		95			•				
lsd	3,120	1,950							
			North Ala	bama Horticul	ture Substatio	n			
Sunpride	38,483	17,961	29,403	17,419	40,656	3,104	10,346	0	0
Daybreak		18,070	25,773	12,914	25,955	2,548	8,349	0	0
Mt. Belle		33,164	,			-,-		Õ	ő
Celebrity		14,099	22,506	16,253	35,574	2,272	7,986	Ö	0
Mt. Pride		10,304	16,335	17,308	40,112	4,788	15,609	ŏ	ő
Mt. Spring		16,228	25,410	13,832	27,770	1,655	5,445	Õ	Ö
Sunbeam		16,379	25,229	12,411	27,588	1,410	4,901	Õ	0
Merced		17,420	25,410	10.433	20,691	1,336	4,175	ŏ	0
Spitfire		10,469	17,424	15,304	33,033	2,928	10,346	ŏ	0
Mt. Fresh		15,288	23,777	11,266	28,677	1,793	5,990	ŏ	0
Colonial		12,925	19,602	13,652	28,677	1.646	5,082	ŏ	0
Mt. Delight		13,288	20,873	12,386	29,948	1,535	5,082	ŏ	0
Mt. Gold		10.284	16,154	7,746	17.061	339	1,089	0	0
Ultramagnum		10,796	16,517	6,100	13,250	684	2,360	ő	0
Orange Queen		842	2,904	3,372	10,527	5,550	19,602	ő	0
R ²		0.73	2,704	3,312	10,527	3,330	17,002	U	U
CV		26							
lsd		5,953							
18u	0,545	3,933	C	4 M 4-! C	b4 - 4!				
111.437.4500	2.052			d Mountain S		25.	000	5.40	
HMX 4700		1,197	1,452	1,622	3,086	254	908	548	0
Merced		1,794	1,997	981	1,634	74	182	0	726
Ultrasweet		304	363	1,232	2,178	1,248	3,449	81	726
Medina		0	0	376	908	2,236	7,079	753	2,178
Ultramagnum		783	1,089	445	726	242	545	0	0
Sunpride		287	363	716	1,271	426	1,271	125	. 182
Celebrity		436	545	634	1,271	130	363	0	0
Mt. Spring		600	726	400	726	54	182	0	100
Mt. Delight		139	182	287	545	49	182	130	182
XPH 10047		0	0	203	363	248	726	0	0
Acclaim		140	182	92	182	121	363	100	726
FMX 174		0	0	80	182	123	363	443	726
Sunbeam		0	0	119	182	0	0	139	545
PS 804393		0	0	104	182	0	0	0	0
R ²		0.41							
CV		176							
lsd	950	639							

¹Combined productions of July 3, July 8, and July 11 at WS; July 29, Aug. 1 and Aug. 5 at NAHS; and July 18. July 25, and Aug. 1 at SMS. Marketable production was calculated by combining the jumbo, extra-large, and large grades. Grades and corresponding fruit diameters (D) for fresh-market tomato were jumbo (D>3.5 inch), extra-large (D>2.9 inch), large (D>2.5 inch), medium (D>2.3 inch), and small (others). Differences in variety performance among locations are due to factors such as weather, soil type, or cultural practices. Results collected at one site should not be compared to results collected at another site.

July 3, July 12, July 26, and Aug. 2; Dimethoate (at a rate of two pints per acre) on June 7; Thiodan (at a rate of 2.5 pounds per acre) on July 12; and Lannate LV (at a rate of three pints per acre) on July 19, July 26, and Aug. 2.

Fungicides used were Bravo 720 (at a rate of two pints per acre) on June 3, June 7, July 12, July 19, and

July 26; Dithane F-45 (at a rate of 2.4 quarts per acre) on June 18, June 21, June 28, and Aug. 3; and Kocide 101 (at a rate of two pounds per acre) on June 18, June 21, June 28, and Aug. 3.

At SMS, beds were fumigated with methyl bromide at a rate of 300 pounds per acre one week before trans-

Variety r	Total narketable wt.	Total jumbo wt.	Total jumbo no.	Total extra-large wt.	Total extra-large no.	Total large wt.	Total large no.	Total medium wt.	Total medium no.	Total cull	Ind. fruit wt.
	lb./a.	lb./a.	no./a.	lb./a.	no./a.	lb./a.	no./a.	lb./a.	no./a.	lb./a.	lb.
				v	Viregrass Su	bstation					
Sunbeam	. 15,700	4,156	5,264	4,193	11,798	7,351	13,794	10,164	16,335	1,597	0.59
Pilgrim	. 12,076	1,065	1,694	3,049	7,502	7,962	16,456	19,336	27,177	2,517	0.69
Acclaim	. 10,981	1,461	1,997	3,557	7,986	5,962	10,890	11,353	19,602	2,650	0.66
Spitfire	. 10,890	853	1,089	2,541	7,260	7,496	15,791	11,144	17,606	3,031	0.74
Merced		2,178	2,723	2,142	5,808	4,719	9,075	6,316	11,072	3,303	0.66
Supersonic		3,775	4,901	1,543	4,538	3,031	5,990	4,338	7,079	4,755	0.68
Sunpride		1,742	2,178	1,561	5.264	4,719	10,164	7,224	12,705	1,906	0.72
Daybreak		1,888	2,178	2,741	6,353	3,104	6,171	8,930	14,883	2,178	0.57
Celebrity		557	726	2,251	7,079	5,046	10,164	11,435	22,688	3,194	0.61
Sunbelt		2,214	3,086	1,906	4,538	3,412	6,353	7,841	13,431	5,554	0.66
Ultramagnum		2,741	3,449	1,815	4,719	2,232	3,993	4,819	5,990	5,009	0.53
Ultrasweet		581	726	2,795	2,904	2,741	4,901	17,315	19,784	3,757	0.69
Mt. Delight		944	1,089	1,779	2,541	2,232	4,175	10,001	7,986	2,009	0.88
R ²		0.41									0.26 22
CV		77									0.34
lsd	4,700	2,236									0.54
	72.000	20.014	51.700		bama Hortic			0		10.160	0.27
Mt. Fresh		32,214	51,728	34,193	79,316	6,490	21,054	· 0	0	10.168	0.37
Colonial		24,639	40,112	38,993	87,665	8,316	25,047		0 0	13,718	0.38
Celebrity		26,710	45,194	35,616	79,679	5,744	19,965	0 0	0	9,750 6,735	0.37 0.41
Mt. Gold		33,009	51,909	33,289	58,443	1,405	5,264 21,054	. 0	0	9,997	0.41
Sunpride		27,156	44,649 46,646	32,577 26,481	75,504 58,262	6,323 5,628	15,791	0	0	8,235	0.37
Daybreak		31,006	46,646 25,410	34,365	83,490	11,064	37,389	0	0	13.896	0.42
Mt. Pride		15,248 27,321	43,379	25,319	55,358	3,559	12,161	0	0	9,917	0.38
Mt. Spring Mt. Delight		25,165	41,201	25,807	59,351	5,031	16,335	0	0	9,109	0.38
Spitfire		18,161	29,040	30,855	68,426	6,447	22,143	0	ŏ	8,912	0.38
Sunbeam		25,512	39,930	24,363	56,447	4,390	14,883	0	ő	8,808	0.38
Merced		27,742	41,201	19,626	41,382	2,634	8,712	0	ő	7,064	0.40
Mt. Belle		44,823						Ö	ő		
Ultramagnum		17,088	27,044	14,578	32,670	2,465	8,349	0	0	16,711	0.38
Orange Queen .		842	2,904	3,547	11,072	10,086	35,393	0	0	49,976	0.50
R ²		0.59	_,,,	-,	,						0.16
CV		25									11
lsd		10,086									0.06
				San	d Mountain	Substatio	n				
HMX 4700	. 48,089	9,209	12,342	22,390	41,382	16,491	43,016	4,905	12,342	10,237	0.55
Mt. Spring	. 41,505	9,598	12,161	20,717	37,208	11,190	27,770	2,572	10,346	14,478	0.57
Sunpride		4,800	6,716	19,945	36,119	16,341	40,293	4,020	10,709	4,307	0.56
Ultramagnum		10,036	12,887	19,835	36,845	10,671	23,051	2,345	7,805	14,018	0.59
XPH 10047	37,945	6,124	7,986	23,206	41,382	8,615	22,325	1,475	4,719	10,902	0.55
PS 804393		10,012	11,435	20,068	33,578	7,143	18,513	1,564	5,990	12,123	0.61
Sunbeam		8,241	10,527	18,839	33,215	9,467	23,958	2,494	8,712	12,208	0.58
Celebrity		4,481	5,808	16,690	30,129	14,572	36,119	4,096	14,883	16,289	0.57
Mt. Delight		7,950	9,620	18,251	32,126	8,716	22,325	4,374	14,157	13,780	0.58
Acclaim		9,084	11,979	14,953	26,136	9,182	22,869	4,958	17,969	10,302	0.57
Merced		15,192	17,606	13,105	23,595	4,752	11,072	1,346	4,901	18,218	0.61
Ultrasweet		3,910	5,627	11,627	21,780	14,124	40,656	7,239	25,592	16,581	0.53
FMX 174		2,304	2,904	12,996	23,958	7,252	19,784	3,068	9,438	10,299	0.55
Medina		119	182	3,660	10,346	12,252	37,571	30,995	100,914	13,153	0.45
R ²		0.47									0.51
CV		64									0.05
lsd	7,862	2,988									0.05

'Harvests dates were July 3, July 8, July 11, July 15, July 19, and July 22 at WS; July 29, Aug. 1, Aug. 5, Aug. 9, and Aug. 14 at NAHS; and July 18, July 25, Aug. 1, Aug. 8, Aug. 15, Aug. 21, and Aug. 28 at SMS. Grades and corresponding fruit diameters (D) were jumbo (D>3.5 inch), extra-large (D>2.9 inch), large (D>2.5 inch), medium (D>2.3 inch), and small (others). Marketable production and individual fruit weight were calculated by combining the jumbo, extra-large, and large grades. Differences in variety performance among locations are due to factors such as weather, soil type, or cultural practices. Results collected at one site should not be compared to results collected at another site.

TABLE 5. EARLY AND TOTAL YIELD OF SELECTED ROMA-TYPE TOMATO VARIETIES1								
Location	Variety	Early market. wt.	Early market. no.	Total market, wt.	Total market. no.	Total misshaped wt.	Total misshaped no.	Total cull
		lb./a.	no./a.	lb./a.	no./a.	lb./a.	no./a.	lb./a.
ws	Sheriff	1,978	3,630	21,720	39,870			2,904
ws	Macero II	1,924	5,082	16,117	46,283			3,358
SMS	Sheriff	2,640	12,705	36,837	213,626	5,999	35,937	9,753
SMS	HMX 2867	953	4,175	24,269	117,975	16,540	78,771	12,556
SMS	Macero II	662	3,267	11,775	66,974	19,818	114,890	9,464


'Grades of Roma-type tomatoes were marketable (fruits free of injury and well shaped), misshaped (fruits free of injury, with defects including pointed end, pear-shape, or eight-shape), and cull.

planting. Ammonium nitrate (at a rate of 175 pounds per acre) and a 8-24-24 fertilizer (at a rate of 250 pounds per acre) were preplant applied on May 8. Between May 31 and Aug. 14, fertilization consisted of weekly injections of five pounds of N per acre, alternatively as 20-20-20, KNO₃ (13-0-44) and Ca(NO₃)₂. The injections provided a total of 60 pounds of N per acre.

Insect control was provided by applications of Sevin XLR (at a rate of one quart per acre) on June 21; Asana (at a rate of eight ounces per acre) on June 26, July 2, July 4, July 22, July 26, Aug. 2 and Aug. 16; and Phaser (at a rate of 1.5 pints per acre) on July 12 and Aug. 9. Fungicide sprays consisted of applications of Manzate 200 DF (at a rate of two pounds per acre) on July 4 and Aug. 2; Ridomil (at a rate of 1.5 pounds per acre) on June 21, July 4, July 12, July 22, Aug. 8, and Aug. 16; and Bravo 720 (at a rate of two pints per acre) on June 7, June 17, June 28, July 10, July 16, July 26, Aug. 8, and Aug. 23.

Plots were harvested six times (on July 3, July 8, July 11, July 15, July 19, and July 22) at WS; five times (July 29, Aug. 1, Aug. 5, Aug. 9, and Aug. 14) at NAHS; and seven times at SMS between July 18 and Aug. 28.

At all locations, fruits were harvested at the breaker stage, weighed, and graded. Grades and corresponding fruit diameters (D) of fresh-market tomato were adapted from the *Tomato Grader's Guide* (Circular ANR 643 from the Alabama Cooperative Extension Service): Jumbo (D>3.5 inch); Extra-Large (D>2.9 inch); Large (D>2.5 inch); Medium (D>2.3 inch); and Small (others). The grading of Roma-type tomatoes was based on fruit shape more than on fruit size: Marketable (fruits free of injury and well shaped); Misshaped (fruits free of injury, with defects including pointed end ["nippling"], pear-shape, or eight-shape); and Cull. Yields of the first harvests were used to evaluate early production (Table 3). Marketable yield was calculated by combining the Jumbo, Extra-Large, and Large grades (Tables 4 and 5).



Watermelon Seed Supply Almost Back to Normal

ERIC SIMONNE, EMMETT CARDEN, DAVID DUBOIS, BRIAN GAMBLE, GENE HUNTER, JOE KEMBLE, RONNIE MCDANIEL, MALCOMB PEGUES, RANDALL RAWLS, MARVIN RUF, AND LARRY WELLS

Watermelon varieties were tested at the Gulf Coast Substation (GCS) in Fairhope, Wiregrass Substation (WS) in Headland, Upper Coastal Plain Substation (UCPS) in Winfield, North Alabama Horticulture Substation (NAHS) in Cullman, and Sand Mountain Substation (SMS) in Crossville (Tables 1 and 2).

Watermelons were established on bare ground in 60-foot-long, five-foot-wide plots with a hill spacing of approximately 10 feet. Seeds were used at GCS, WS, and UCPS, while transplants were used at NAHS and SMS. Planting dates were April 9 at GCS, April 10 at WS, and May 15 at UCPS. Transplanting dates were May 15 at NAHS and May 13 at SMS.

At GCS, fertilization consisted of a preplant application of a 4-12-12 fertilizer at a rate of 465 pounds per acre on April 9. Plants were trickle irrigated as needed. Weed control consisted of applications of Curbit (at a

Table 1. Ratings of 1996 Watermelon Variety Trials						
Location	GCS	WS	UCPS	NAHS	SMS	
Weather Fertility Irrigation Pests Overall	5 5 5	5 5 5 - 5	5 5 5 5 5	5 5 5 5 5	5 5 5 5 5	

rate of four pints per acre) on April 10 and Poast + Crop oil concentrate (at a rate of 1.5 pints per acre each) on May 13. Ridomil/Bravo 81W fungicide was applied at a rate of two pounds per acre on May 27, June 6, and June 12. Bravo 720 fungicide was applied at a rate of two pints per acre on June 18 and 24.

At WS, 500 pounds per acre of a 13-13-13 fertilizer and two tons per acre of broiler litter were applied pre-

Variety	Туре	Seed source	Fruit shape	Flesh color	Days to narvest ¹	Disease claims ²	Years evaluated
			Seeded/Diploid				
AU-Allsweet	OP	Auburn University	Elongated	Red	NA	NA	94,96
AU-Golden Produc	cer OP	Auburn University	Round	Golden	75	Ant,F,GSB,DM	95,96
AU-SS Sweet Scar	let OP	Auburn University	Round	Red	NA	NA	96
Baron	F1	American Sunmelon	Elongated	Red	NA	NA	96
Crimson Glory	F1	Petoseed	Round	Red	82	F	96
Huck Finn	F1	Ferry-Morse	Elongated	Red	85	N	94,95,96
Oasis	F1	Harris Seeds	Elongated	Red	74	Ant,F	96
Paradise	F1	Harris Seeds	Elongated	Red	75	Ant,F	94,96
Regency	F1	Petoseed	Elongated	Red	83	Ant,F	94,96
Royal Jubilee		Petoseed	Elongated	Red	95	Ant,F	94,96
Royal Majesty	F1	Petoseed	Elongated	Red	90	Ant,F	94,96
Royal Sweet		Petoseed	Elongated	Red	85	Ant,F	94,96
Sweet Favorite	F1	Sakata	Elongated	Red	83	N	96
Var #510	F1	A&C	Elongated	Red	NA	NA	96
Var #420	F1	A&C	Elongated	Red	NA	NA	96
Yellow Doll	F1	Petoseed	Oblong	Yellow	68	N	96
			Seedless/Triploid				
Paladin	F1	Sakata	Oblong	Red	80	Ant, F	96
Tri-X 313	F1	American Sunmelon	Oblong	Red	NA	NA	96
Tri-X Shadow	F1	American Sunmelon	Round	Red	NA	NA	96
Tri-X Sunrise	F1	American Sunmelon	Round	Red	NA	NA	96
Var #2532	F1	A&C	Round	Red	90	Ant	96
Var #5244	F1	A&C	Oblong	Red	90	Ant	94,96
Var #5544	F1	A&C	Oblong	Red	NA	NA	96

¹NA = not available; N = none; from seed catalogues.

²Disease claims: Ant = Anthracnose; F = Fusarium Wilt; GSB = Gummy Stem Blight; DM = Downy Mildew.

		TA	BLE 3. Y	(IELD O	f Select	ED WATERMELON	Varieti	ES ¹	<u> </u>		
Variety 1	Market. yield	Market. fruits	Ind. fruit wt.		Hollow heart	Variety	Market. yield	Market. fruits	Ind. fruit wt.		Hollow heart
	lb./a.	no./a.	lb.	°Brix	in.		lb./a.	no./a.	lb.	°Brix	- in.
	Gulf C	Coast Subs	station			North	Alabama	Horticu:	lture Sub	station	
Royal Jubilee 5	53,673	2,281	24	11.3	0	Regency	39,239	1,706	23	9.9	0
Baron 3	38,727	2,281	17	10.9	0	AU-Allsweet		2,025	20	10.4	0
Oasis 3	35,004	1,679	21	12.1	0	Paradise	38,193	1,911	19	11.2	0
Var. #510 3	34,292	2,008	17	10.9	0	AU-SS					
Royal Majesty 3	33,069	1,953	17	11.8	0	Sweet Scarlet	37,927	2,093	19	10.5	0
Sweet Favorite 3	31,372	1,862	17	11.9	0	Royal Sweet	34,922	1,502	23	10.2	0
Yellow Doll 3	31,025	7,501	4	10.9	1	Oasis	31,510	1,342	23	9.9	0
AU-Golden						Yellow Doll	28,107	4,209	8	8.8	0
Producer 3		2,154	14	10.7	0	AU-Golden					
Crimson Glory 2		1,606	18	11.6	0	Producer	24,882	1,229	21	9.1	0
Paradise 2		1,570	17	11.3	0	Crimson Glory		614	18	9.3	0
Var. #420 2	26,663	1,588	17	10.3	0	Var. #5244		2,980	17	11.8	0
AU-SS						Var. #5544		2,958	16	9.8	0
Sweet Scarlet 2		1,916	14	10.4	0	Tri-X 313		2,889	15	10.3	0
AU-Allsweet 2	,	1,405	17	11.3	0	Tri-X Sunrize		2,252	15	10.6	0
Royal Sweet 1		1,588	12	8.6	0	Tri-X Shadow	,	2,662	12	10.1	0
R ²			0.88	0.62	0.24	R ²			0.63		
CV			11	7	748	CV			22		
lsd			3	1.1	1	lsd			6		
	Wireg	rass Subs	tation				Sand Mo	ountain S	ubstation		
Royal Jubilee 5	50,681	2,139	24	10.3	1	Oasis	49,880	2,030	27	11.4	0
Regency 3	36,486	2,139	17	10.4	1	AU-Golden					
Oasis 2	28,750	1,450	19	10.9	2	Producer	46,835	1,813	26	12.0	0
Baron 2	25,915	2,139	12	10.5	1	Regency		2,211	21	12.1	0
Crimson Glory 2	25,342	1,559	16	10.3	2	Var. #5244		3,009	15	11.2	1
Royal Majesty 2	24,733	1,813	13	10.7	0	Baron		2,103	21	11.7	0
AU-SS						Royal Sweet	41,398	1,740	24	11.7	1
Sweet Scarlet 2		1,378	16	11.7	0	AU-SS	20.244		2.0		
Paradise 2		1,885	13	11.2	1	Sweet Scarlet		1,450	26	12.3	0
AU-Allsweet 2		1,450	15	10.0	0	AU-Allsweet		1,595	23	11.4	0
Yellow Doll 1		4,241	5	11.3	0	Var. #5544		2,574	13	11.0	0
Sweet Favorite 1	6,059	1,559	12	10.8	1	Paradise		1,704	20	11.6	0
AU-Golden	E	1.015	1.5	10.7	^	Var. #2532		2,356	14	11.9	0
Producer 1		1,015	15	10.7	0	Tri-X 313		2,139	15	11.6	1
Huck Finn 1		1,196	13	10.3	1	Tri-X Shadow		2,211	15	11.8	0
Royal Sweet 1		943	13	9.3	4	Tri-X Sunrize		2,030	15 19	11.1	0 1
R ²			0.60	0.59	0.18	Crimson Glory : Yellow Doll		1,595	8	8.4 11.7	0
CV			28 6	15 1.4	159 2	R ²		3,371	0.75	0.26	0.32
lsd 1					2	CV			19	15	200
		stal Plain				lsd			5	2.4	1
Royal Jubilee 4				10.3		15U	2,713		3	2.4	1
Var. #5544 3		2,776	12	11.3		1					
Royal Majesty 2		1,661	16	11.3		1					
Huck Finn 2		1,570	17	10.9							
Paradise 2		1,547	16	11.2		1					
AU-Allsweet 2	•	1,365	17	10.6							
Yellow Doll 2		4,891	5	10.7							
Paladin 2 AU-SS	22,039	1,479	15	10.5							
Sweet Scarlet 2	20,475	1,365	15	10.5							
Var. #2532 1		1,479	15	10.7		l					
Crimson Glory 1		1,138	18	10.3							
AU-Golden	1 6 0 6 7	1.047	1.5	io 4		1					
Producer I		1,047	15	10.4		1					
Royal Sweet 1		910	17	10.1							
Sweet Favorite 1		1,251	10	11.0							
R ²			0.66	0.22							
CV			21	8		1					
lsd 1	14,09/		4	1.2							

¹Differences in variety performance among locations are due to factors such as weather, soil type, or cultural practices. Results collected at one site should not be compared to results collected at another site.

plant on April 10. On May 20, ammonium nitrate (NH₄NO₃) was sidedressed at a rate of 70 pounds of nitrogen (N) per acre. Plants were overhead-irrigated on June 6, 14, and 18. Watermelons were sprayed with Bravo fungicide (at a rate of three pints per acre) on May 31, June 6, June 10, June 17, and June 24.

At UCPS, 60 pounds of N and of phosphorus (P_2O_5), and 75 pounds of potassium (K_2O) per acre were preplant incorporated. Plants were trickle irrigated as needed throughout the growing season. Preemergence herbicide used was Poast (at a rate of one pint per acre) on June 6 and June 26. Alleys were also hand-weeded as needed. An injection of 30 pounds of N per acre as $Ca(NO_3)_2$ was made at fruit set.

At NAHS, preplant fertilization consisted of an application of NH₄NO₃ at a rate of 60 pounds of N per acre on May 14. Plants were sidedressed at layby with 30 pounds of N. The field was hand-weeded on June 13 to remove emerged weeds. Alanap herbicide was applied on June 14 at a rate of eight quarts per acre. Fungicide used was Bravo-720 (at a rate of two pints per acre) on June 3, June 7, June 14, June 21, July 3, July 12, July 19, and Aug. 2. Insecticides used were Asana XL (at a rate of 9.6 ounces per acre) on June 3, June 7, June 14, June 21, June 28, July 3, July 12, July 19, and Aug. 2; and Dimethoate (at a rate of two pints per acre) on June 7. Plants were over-head irrigated as needed.

At SMS, fertilization consisted of a preplant application (per acre) of 125 pounds of NH₄NO₃, 60 pounds of muriate of potash (KCl) and 250 pounds of a 8-24-24 fertilizer on May 10 and a sidedress application of 40 pounds of NH₄NO₃ and 50 pounds of KCl on May 31. Herbicides were Alanap (at a rate of four quarts per acre) applied preplant on May 22 and Poast + crop oil concentrate (each at a rate of 1.5 pints per acre each) applied June 12.

Watermelons were harvested on July 10 at GCS, July 9 at WS, Aug. 23 at UCPS, Aug. 13 at NAHS, and July 30 and Aug. 13 at SMS.

Important characteristics for watermelons are marketable yield, sweetness, and rind thickness. Fruits were graded as described in the *Watermelon Grader's Guide* (Circular ANR 681 from the Alabama Cooperative Extension Service) and marketable yield was determined. Two representative melons were selected from each plot for the measure of soluble solids levels, which is often used to evaluate sweetness (Table 3). Watermelons with soluble solid levels of less than 10° Brix do not taste sweet. Rind thickness is used as an indicator of shipping ability, as well as resistance to bruising and splitting during handling. Yellow Doll had a rind thickness of less than 0.25 inch, and was difficult to handle without cracking. For other varieties, rind thickness ranged between 0.5 and 0.75 inch.

Sponsors and Suppliers

CORPORATE SPONSORS

Micro Macro International, Inc.

Mike Duemmel 183 Paradise Blvd., Suite 108 Athens, GA 30608 (706) 548-4557

Asgrow Seed Co.

Brent Farrington P.O. Box 48503 Doraville, GA 30362 (912) 243-7023

Lewis Taylor Farms, Inc.

Bill Brim P.O. Box 822 Tifton, GA 31793 (912) 382-4454

Inland Container Corporation

Joe Quilen 29 George Wallace Drive Albertville, AL 35950 (205) 878-1941

SUPPORTING SEED COMPANIES

American Sunmelon

Glenn Price P.O. Box 153 Hinton, OK 73047 (405) 542-3456

Petoseed Co.

Mario Rivas 3085 Whilraway Trail Tallahassee, FL 32308 (904) 668-9068

Ferry-Morse Seed Co.

Glenn McKay P.O. Box 392 Sun Prairie, WI 53590 (608) 837-6574

Sakata Seeds Co.

Howard Adams P.O. Box 1103 Lehigh, FL 33970-1103 (813) 369-0032

Harris Seeds

Bob Wilkins 60 Saginow Dr. Rochester, NY 14692-2960 1-800-544 7938

Vilmorin

Gilles Laurin P.O. Box 707 Empire, CA 95319 (209) 529-6000

SEED SUPPLIERS

Abbott & Cobb Inc.

Pete Suddarth 207 Wellington Woods Dr. Hahira, GA 31632 (912) 249-8135

Stokes Seeds Inc.

Joe Butwin P.O. Box 548 Buffalo, NY 14240-0548 (716) 695-6980

GroSouth

Frank Green P.O. Box 349 Montgomery, AL 36101 1-800-633-8700

Seedway

Jimmy Street P.O. Box 1047 Theodore, AL 36590 (334) 653-9206

Seaborn Roddenberry

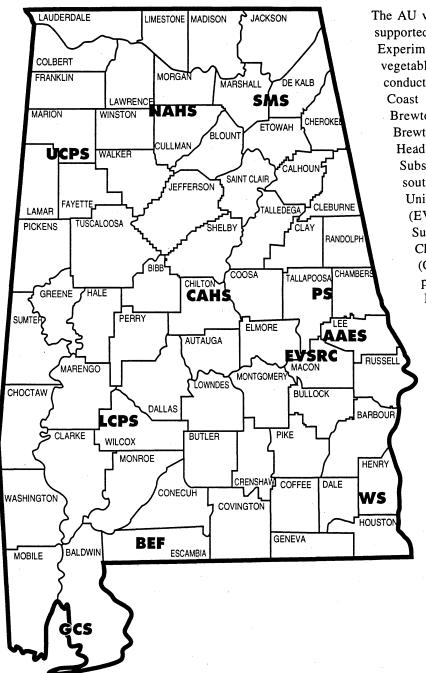
Cairo, GA (912) 377-6252 (Grew Transplants)

Sandoz Rogers

Mr. Curt Pollard 2101 Melrose Drive Valdosta, GA 31602 (912) 560-1863

Takii Seeds

Haki Yamasaki 301 Natividad Rd. Salinas, CA 93906 (408) 443-4901



The AU vegetable variety trial program was supported by the Alabama Agricultural Experiment Station (AAES) and the vegetable industry. Variety trials were conducted at nine AAES substations: Gulf Coast Substation (GCS) in Fairhope, Brewton Experiment Field (BEF) in Brewton, Wiregrass Substation (WS) in Headland, and Lower Coastal Plain Substation (LCPS) in Camden, in southern Alabama; the Horticulture Unit of the E.V. Smith Research Center (EVSRC) in Shorter, Piedmont Substation (PS) in Camp Hill, and Chilton Area Horticulture Substation (CAHS) in Clanton, in the central part of the state; and Upper Coastal Plain Substation (UCPS) Winfield, North Alabama Horticulture Substation (NAHS) in Cullman, and Sand Mountain Substation (SMS) in Crossville in the northern part of the state. Without the commitment of the substation personnel, results presented in this report would not have been presented in a timely manner.